Role	Name	Mobile	Phone	Email
Leasing Contact	Damon Smith	0408 395 900		damon@verimark.com.au
Designer	Joel Chuah	0423 396 523	02 8068 1755	joel@liteco.com.au

Scentre Group Contacts

Role	Name	Mobile	Phone	Email
Retail Delivery Coordinator	Todd Williams	0407260118		twilliams@scentregroup.com
Retail Design Manager	Lana Munro	0409400804		Imunro@scentregroup.com
Team Coordinator	Laura Ellis		02 9901 6885	lellis@scentregroup.com
Retail Administrator	Meher Dangore			mdangore@scentregroup.com
Leasing Executive	Jack Holliday			jholliday@scentregroup.com
Special Projects Coordinator	Andrew Hoy			ahoy@scentregroup.com
Facilities Manager	Tim Parker			tparker@scentregroup.com
Facilities Manager	Greg Hamilton			ghamilton@scentregroup.com
Facilities Manager	Kane Hart			khart@scentregroup.com

<u>Certification Required Upon Completion of Lessee's Works and Prior to Trade</u>

Lessee Certificate

- Building Authority Approval
- Occupation Certificate
- Plumbing and Gas Installation Certificate
- Structural Design and Installation Certificate
- Waterproof Membrane Certificate
- Electrical Certificate

Lessor Certificate

Fire Safety Certification

Outstanding info to be provided to Scentre Grp prior to commencing work on site

- The Building Permit.
- Full colour graphic design package, for separate approval by Scentre Group and prior to manufacture.

Lessor Work at Lessee Cost

There are changes to the Lessor Works scope from the preceding Issue as follows : Existing structure to be removed

General Notes

Existing structure to be removed, all new kiosk

Electrical

- Install EDB to suit Lessee's fitout design
- EDB location as shown.

Mechanical Ventilation Systems

N/A

Plumbing and Drainage

As shown

Other Works

- Core hole drilling required, refer to Lessee's core hole set-out drawing



Consent of the concept is granted to the lessee for the shopfront, shop layout and signage shown in these plans. Scentre Group notations including comments and handwritten changes must be complied with. ENGINEER'S CERTIFICATE REQUIRED TO VERIFY STRUCTURAL ADEQUACY. SHOPFITTERS MUST KEEP A COPY OF THESE SCENTRE GROUP STAMPED DRAWINGS ON SITE AT ALL TIMES. (DESTROY ALL PREVIOUS ISSUES AND ALL UNSTAMPED DRAWINGS)

BUILDING CODE

The Lessee must comply with the requirements of the Building Code of Australia including with limitation the conditions of the fire engineered design solution for the Centre/Development

YOGURTBERRY

WESTFIELD WARRINGAH MALL KIOSK 25K1

Revised drawings showing no structure. Pylon sign structures to be included in final engineers SDIC inspection as required.

ISSUE NO	1	2	3	4			
PURPOSE OF ISSUE	DESIGN APPROVAL	DESIGN APPROVAL	DESIGN APPROVAL	DESIGN APPROVAL			
DATE	30.07.2020	24.08.2020	02.09.2020	11.09.2020			

		DATE	30.07.2020	24.08.2020	02.09.2020	11.09.2020			
DRAWING NO	CURRENT REVISION	DRAWING TITLE	REVISIO	N STATL	JS				
0000	А	ISSUE SHEET	A		В	С			
0001	А	COVER PAGE	А						
0002	A	FRONT PERSPECTIVE 1	A	В	C				
0003	A	FRONT PERSPECTIVE 2	A	В	C				
0004	A	SIDE PERSPECTIVE 1	A	В	В				
0005	A	SIDE PERSPECTIVE 2	A	В					
0006	A	REAR PERSPECTIVE	A	В					
0007	А	EQUIPMENT SCHEDULE	А	В	С				
0008	А	MATERIAL SCHEDULE	А	В					
0100	А	SITE PLAN	А						
0101	A	DEMOLITION PLAN	A	В					
0102	A	LAYOUT PLAN	A	В	C				
0103	A	DIMENSION PLAN	A	В	C				
0104	A	FINISHES PLAN	A	В	C				
0105	A	ELECTRICAL & HYDRAULIC PLAN	A	В	C				
0106	A	REFLECTED CEILING PLAN	A	В					
0200	A	FRONT ELEVATION	A	В	C				
0201	A	REAR ELEVATION	A	B					
0202	A	SIDE ELEVATION	A	В	C				
0203	A	SIDE ELEVATION 2	A	В	c				

			ISSUE	E NO 1	2	3	4			
			PURPOSE OF IS	SUE DESIGN APPROVAL	DESIGN APPROVAL	DESIGN APPROVAL	DESIGN APPROVAL			
			Di	ATE 30.07.2020	24.08.2020	02.09.2020	11.09.2020			
DRAWING NO	CURRENT REVISION	DRAWING TITLE		REVISIO	N STATU	JS			1	
0204	A	INTERNAL ELEVA	TION	A	В	C				
0205	A	INTERNAL ELEVA	TION 2	A	В	C				
0206	A	INTERNAL ELEVA		A	В					
0300	A	COUNTER FRONT	DETAIL	A	В	С				
0301	A	COUNTER FRONT		A	В	C	D)			
0302		REAR WALL JOIN	ERY DETAIL	^	В					
0303	Α	REAR WALL JOIN	ERY DETAIL 2	٨	В					
0304	Α	WALL CABINET JO	DINERY	A	В	С				
0400	А	YOGURTBERRY S	BIGN	А	В					
0401	А	GRAPHIC SIGN		А						
0402	A	GRAPHIC SIGN 2	***************************************	A	~~~	•••••	B)			
0403	A	TILES ARRANGEN	MENT	A	В		C			
0404	A	TILES ARRANGEN	MENT 2	A	••••		В			
	SCE	NTRE APPROV	/ED DESIGN CONCEPT							
	GR DATE:	17/09/2020	VERSION: 2							
	WESTFIELD SHOP:	Warringah Ma								
	RETAIL DES									
		d signage shown in these pla	e lessee for the shopfront, shop ans. Scentre Group notations hanges must be complied with.							
	ENGINE ADEQUAC GROUP ST	ER'S CERTIFICATE REQUIRE 7. SHOPFITTERS MUST KEE IMPED DRAWINGS ON SITE	D TO VERIFY STRUCTURAL P A COPY OF THESE SCENTRE AT ALL TIMES. (DESTROY ALL							
		VIOUS ISSUES AND ALL UN								

41	L		1	1		0	0
-	S	T	U	D	į	0	Ī

suite 42, Level 7, 591 George St, Sydney P (+61 2) 8068 1755 F (+61 2) 9264 8787 joel@liteco.com.au

CLIENT YOGURTBERRY

KIOSK 25K1

WESTFIELD WARRINGAH MALL MALL

NOTES

All drawings to be read in conjunction with all engineers documentation and specification.
Contractor to ensure all new building works, new fittings and fixtures are installed to the current BCA, Australian Standards and Work Cover Regulations.
The Contractor shall use figured dimensions in preference to scaled dimensions. All dimensions shall be verified on site by the Contractors prior to commencing any work or preparing shop drawings.

All materials are to be used in accordance with manufacturer's specifications and instructions, and to comply with relevant Australian Standards.

	Australian Standards.
F	Partition set-out to be approved by Project Manager on-site prior to construction.
	COPYRIGHT These drawings and the designs are the property of Liteco project and must not be used, retained or copied without written permission of Liteco project.

С	11.09.2020	JC	DESIGN APPROVAL	ISSUE SHEET	DRAWING NO.	0000
В	02.09.2020	JC	DESIGN APPROVAL		SCALE	NA@ A3
А	30.07.2020	JC	DESIGN APPROVAL	DRAWN BY JC	CHECKED	JC
ISSUE	DATE	INITIALS	REVISION DETAIL	CLIENT APPROVAL	ISSUE	С

GENERAL CONDITIONS

RESPONSIBILITY

The contractor is responsible for all works under the contract. The contractor agrees to carry out and complete the works by the practical completion date

The contractor

- . Shall comply with all laws that are relevant to the conduct of workd, including any laws relating to the environment, and play any fees in respect of complying with all laws
- Will obtain all Authority approvals (excluding Council DA and construction certificate) necessary for the conduct of the works, and pay any fees in respect of those approvals, before the commencement of the works or relevant part of the work
- Obtain landlord & body corporate approvals for any work affecting other tenancies as a result of the works
- In carrying out the works, comply with all relevant Australian Standards, environmental standard and industry codes, including any construction or operating standards advised by FHC, the OHS act and work cover
- Shall take all necessary measure to protect people and property at or near the site and perform the works in such a way as to minimize all noise, disturbance and inconvenience to FHC and its neighbor tenants, its representative and any other occupier of the site or in the vicinity of the site
- Shall immediately notify the client and design project manages of any damage to the site during the course of work. The appropriate repair and action to the approval of the project manager shall be undertaken by the

DIMENSION

The contractor is to verify all dimension figured on the drawings by actual site measurement. Any discrepancy with the figural dimension on plan must be immediately drawn to the attention of Liteco Studio

LIMITATION OF WORK, RESTRICTION & SPECIAL REQUIREMENTS

- Work operation, storage of materials, location of plant and equipment and material are to be confined to the
- All core hole drilling requires the certification from a certified structural engineer
- Storage of all material is to be contained to the site
- No site parking is available other than for deliveries as determined by the landlord management
- All rubbish and garbage is to removed by the head contractor
- Every contractor must register with the security and the site foreman/construction manager on entry and exit from the site
- Dilapidation report and survey is to be carried out with the project manager at the start of the project

SUPERVISION & SITE MEETINGS

The Contractor is to accept responsibility for co-ordination and administration of the work, including all sub contractor and independent contracts. Arrange and monitor a programme with each other contractor supplier, local authority and statutory undertaker, and obtain and supply information as necessary for coordination of

VARIATION

No variation of any kind will be allowed or paid for unless a written order or instruction signed by Liteco Studio and the client. All variation must be made in writing to Liteco Studio and approved prior to the works commencing on or off the site. The cost of the variation is to be agreed upon before the work is put in hand

STANDARD SPECIFICATION MATERIAL & WORKMANSHIP

Where reference is made to Standards Association of Australia (SAA) & Standard Specification (AS), shall apply to the relevant materials or operation and be deemed to be incorporated and be deemed to be incorporated in this specification

The contractor shall obtain and on Final completion surrender to the project manager all necessary approvals and certificates issued by the authorities

All samples of timber are to be submitted to Liteco Studio for approval before use in the building

All work shall be carried out in through workman line manner by skilled tradesman only, and any work not executed to a high standard of finish will be rejected by the project manager and shall be replaced or redone by the contractor at his own expense

No substitution or specified material is to be made without approval of Liteco Studio SCENTRE APPROVED DESIGN CONCEPT

FOREMAN, SITE SUPERVISION & CONSTRUCTION MANAGEMENT

The contractor is to employ a thoroughly competent foreman/ construction manager or site supervisor for the sole purpose of carrying out the whole of the work, and the project manager reserves the right to insist on a change if not satisfied

The foreman is to be employed for the duration of the project and is to be single point of contact with the project manager, client, contractor and suppliers on the site. The foreman or construction manager is responsible for the site and all trades excluding furniture suppliers

OTHER RESPONSIBILITIES INCLUDE BUT NOT LIMITED TO

- Site deliveries acceptance and supervision
- Site rubbish removal supervision
- Site supervision of all of out of hours work including below floor tenancies as outlined in the contract specification and drawings Site inductions of all trades
- Site supervision of all occupational health and safety procedures
- Site supervision of contractor risk management of all trades
- Site supervision or emergency procedures
- Site fire warden and first aid responsibilities as per the NSW OHS act and landlord rules and regulation
- Hold a current St John Ambulance or equally approved senior first aid certificate

EXISTING SERVICES

The contractor shall obtain information on the location and depth of any services, which exists on the site including those not shown on the drawings

The contractor shall exercise the greatest care during the progress of the work to avoid damage to any utilities service including gas, water, sewer, electric power, telephone etc, within the limit of the work and still be held responsible for any such damage caused by the contractor or agents of the contractor directly or indirectly

Adhere to all authorities recommendation

Replace any marker tapes or concealed, the contractor is to clearly mark in an unobtristive manner to the approval of the project manager

The use of services shall be in accordance with OH&S and workcover guideline

COMMUNICATION

The head contractor must be contactable all the times during the course of the project. The head contractor must maintain mobile & email services on site

COMPLETION

Before the issue of the certificate of practical completion, the contractor shall arrange to

- clean all floors and window
- ease and oil locks and similar working parts
- remove all stains and dropping of paint and mortar label and hand over all keys numbered and tagged
- test all services, fixtures and equipment
- leave the project clean, tidy and fit for use or occupancy by the client
- provide information for warranties and guarantees of services and fittings
- obtain and issue all services maintenance manuals, certificates of compliance

The contractor shall ensure that any defects found in the project prior to final completion are expeditiously remedied, provided such defects are not due to normal wear and tear or acts by other outside the control of the contractor after the date of practical completion

Defects: the contractor is responsible for completing all defects prior to informing the project manager or practical

CONSTRUCTION PROGRAMME

A full detailed construction program for each construction period scenario shall be submitted within 1 week from appointment and shall allow public holiday, coordination of activities and their relationship, external dependencies such as approvals and material deliveries, the sequence of events which map out a critical path, services installation, demolition and strip out. The contractor shall provide an updated programme at weekly intervals during the course of the project in microsoft project of software approved by project manager

AUTHORITIES APPROVALS & DOCUMENTATION ON THE SITE

The appointed head contractor is to keep a full set of the current issue of all contract documents and copy of Development and Construction Certificate approvals and condition on site during the entire course of the project including architectural drawings, services drawing and all specification

INTENT OF SPECIFICATION & DRAWINGS

The work to be provided under this contract documentation comprises the design, supply, delivery, installation,commissioning testing, and warranty of the works as listed in the specification and all associated

PERFORMANCE

The head contractor is to allow for full design, supply, delivery, installation, commissioning, testing and the warranty of the works in line with the documentation and client requirements. By accepting the contract, the contractor shall deemed to have have guaranteed that the installation shall meet the performance requirement of this specification, the proposed approved design and client requirement

DEFECTIVE WORK

The contractor shall, at his own expense, reconstruct, alter, replace the works or supply the material and plant in accordance with the approved design when

- any work are deemed to be defective
- any material or plant is inferior in quality or performance

SAMPLES

Where required the contractor shall submit identified samples of any materials or items to be used on the project. All work not conforming to the approved samples will be rejected and replaced

CODES & AUTHORITIES

The installation of the proposed systems as required executing the contract works shall comply with the requirement of all relevant codes and authorities having jurisdiction and specifically with the following:

- building code of Australia (BCA) AS 1668 part 1 (Fire and Smoke Control) and part 2 (Ventilation)
- AS 2107 (Acoustic)
- AS 3000 (SAA Wiring Rules)
- Sydney Water
- NSW Health Act HB40-1922 Code of Good Practice
- CFC's/NSW Ozone Act and Legislation
- Council & Private Certifier condition of Development and Construction Certificate Approval
- Fire brigade Board of Fire Commission
- AS 1288.1-2006, AS 2047 and AS 1170.1 Glazing (including decals)
- All floor, wall and ceiling materials and lining will have fire hazard properties complying with specification C1.10 & C1.10a of the BCA as applicable
- All doors handle, locks and fail safe devices will comply with clause D2.21 of the BCA
- All automatic (power operated) doors will comply with D2.19 of the BCA
- All exits and path of travel to an exit from any point on the floor, including the minimum unobstructed width of any path of travel to exits, will comply with D1.6 of the BCA Balustrade and handrails will comply with BCA clause D2.16 to D2.18 and AS 1170
- Fire Hose Reel (FHR) & Fire Hydrant (FH) coverage as a result of the proposed works will comply with
- relevant BCA requirement Disabled access, facilities & circulation space will comply with Part D3 of the BCA & AS 1428.4
- Artificial lighting not to exceed the maximum illumination power density specified under clause J6.2(b) & Table J6.2a as applicable
- device in accordance with J6.3(e) of the BCA All requirement essential fire safety measures will be provided or adjusted (where appropriate) to comply with the base building fire safety schedule and alternative solution requirement, unless otherwise altered in the fire safety schedule issued with CC/CDC approval for the proposal work. Refer to Fire Safety Schedule (or

Artificial lighting for all rooms or space on a floor must be individually operated by a switch or other control

Annual Fire Safety statement) issued for the base building and the CC/CDC issued for the proposed work

FOOD PREMISES CODE & AUTHORITIES

Contractor to ensure all construction has been checked to comply with the requirement of:

- The relevant provisions of the Building Code of Australia relating to: mechanical ventilation, and
- the position of all proposed air intake and discharge points relative to the amenity of the neighborhood, and toilet and other sanity facilities for patrons and staff
- AS 4674-2004 design, construction and fitout of food premises
- FSANZ food standard code
- The food act 2003
- The food regulation 2004
- The minimisation of likely conamination of food and the provision of temperature control as required by the food regulation
- Council Code for Waste Handling in building
- All relevant DA consent conditions

	GROUP WEDSIGN 2									
₹ L	WESTELD: Warringal MollENT SHOP: 25K1 YOGURTBERRY Lana Munto MANAGER:	NOTES All drawings to be read in conjunction with all engineers documentation and specification. Contractor to ensure all new building works, new fittings and fixtures are installed to the current BCA, Australian Standards and Work Cover Regulations.					TITLE	&C'S	DRAWING NO.	0001
ST	Consett of the concept is granted to the lessee for the shopfront, shop layout and signage shown in these plans. Scentre Group notations including comments and handwritten changes must be complied with.	The Contractor shall use figured dimensions in preference to scaled dimensions. All dimensions shall be verified on site by the Contractors prior to commencing any work or preparing shop drawings. All materials are to be used in accordance with manufacturer's specifications and instructions, and to comply with relevant							SCALE	NA@ A3
suite 42, Level 7, 59 P (+61 2) 8068 1755	M GENIGINGE SYMPETTIFICATE REQUIRED S YENT TO THE THING AH MALL KIOSK 25K1	Australian Standards. Partition set-out to be approved by Project Manager on-site prior to construction. COPYRIGHT These drawings and the designs are the property of Liteco project and must not be used, retained or copied	А	30.07.2020	JC	DESIGN APPROVAL	DRAWN BY	JC	CHECKED	JC
F (+61 2) 9264 8787 joel@liteco.com.au	GROUP STAMPED DRAWINGS ON SITE AT ALL TIMES. (DESTROY ALL PREVIOUS ISSUES AND ALL UNSTAMPED DRAWINGS)	without written permission of Liteco project.	ISSUE	DATE	INITIALS	REVISION DETAIL	CLIENT APPRO	VAL	ISSUE	Α





CLIENT

YOGURTBERRY

WESTFIELD WARRINGAH MALL KIOSK 25K1

NOTES

- All drawings to be read in conjunction with all engineers documentation and specification.
 Contractor to ensure all new building works, new fittings and fixtures are installed to the current BCA, Australian Standards and Work Cover Regulations.
 The Contractor shall use figured dimensions in preference to scaled dimensions. All dimensions shall be verified on site by the Contractors prior to commencing any work or preparing shop drawings.
 All materials are to be used in accordance with manufacturer's specifications and instructions, and to comply with relevant Australian Standards.
 Partition set-out to be approved by Project Manager on-site prior to construction.
 COPYRIGHT These drawings and the designs are the property of Liteco project and must not be used, retained or copied without written permission of Liteco project.

D	11.09.2020	JC	DESIGN APPROVAL	TITLE	DRAWING NO.	
С	02.09.2020	JC	DESIGN APPROVAL	FRONT PERSPECTIVE 1		0002
В	24.08.2020	JC	DESIGN APPROVAL		SCALE	NA @ A3
А	30.07.2020	JC	DESIGN APPROVAL	DRAWN BY JC	CHECKED	JC
ISSUE	DATE	INITIALS	REVISION DETAIL	CLIENT APPROVAL	ISSUE	D





CLIENT

YOGURTBERRY

WESTFIELD WARRINGAH MALL KIOSK 25K1

NOTES

All drawings to be read in conjunction with all engineers documentation and specification.
 Contractor to ensure all new building works, new fittings and fixtures are installed to the current BCA, Australian Standards and Work Cover Regulations.
 The Contractor shall use figured dimensions in preference to scaled dimensions. All dimensions shall be verified on site by the Contractors prior to commencing any work or preparing shop drawings.
 All materials are to be used in accordance with manufacturer's specifications and instructions, and to comply with relevant Australian Standards.
 Partition set-out to be approved by Project Manager on-site prior to construction.
 COPYRIGHT These drawings and the designs are the property of Liteco project and must not be used, retained or copied without written permission of Liteco project.

DESIGN APPROVAL 11.09.2020 JC TITLE DRAWING NO. D 0003 С JC DESIGN APPROVAL **FRONT PERSPECTIVE 2** 02.09.2020 DESIGN APPROVAL SCALE JC NA @ A3 24.08.2020 JC DESIGN APPROVAL JC JC 30.07.2020 DRAWN BY CHECKED ISSUE INITIALS D REVISION DETAIL CLIENT APPROVAL





CLIENT

YOGURTBERRY

WESTFIELD WARRINGAH MALL KIOSK 25K1

NOTES

- All drawings to be read in conjunction with all engineers documentation and specification.
 Contractor to ensure all new building works, new fittings and fixtures are installed to the current BCA, Australian Standards and Work Cover Regulations.
 The Contractor shall use figured dimensions in preference to scaled dimensions. All dimensions shall be verified on site by the Contractors prior to commencing any work or preparing shop drawings.
 All materials are to be used in accordance with manufacturer's specifications and instructions, and to comply with relevant Australian Standards.
 Partition set-out to be approved by Project Manager on-site prior to construction.
 COPYRIGHT These drawings and the designs are the property of Liteco project and must not be used, retained or copied without written permission of Liteco project.

					TITLE	DRAWING NO.	
	С	11.09.2020	JC	DESIGN APPROVAL	SIDE PERSPECTIVE 1		0004
te vant	В	02.09.2020	JC	DESIGN APPROVAL		SCALE	NA @ A3
pied	А	30.07.2020	JC	DESIGN APPROVAL	DRAWN BY JC	CHECKED	JC
лец	ISSUE	DATE	INITIALS	REVISION DETAIL	CLIENT APPROVAL	ISSUE	С





CLIENT

YOGURTBERRY

WESTFIELD WARRINGAH MALL KIOSK 25K1

NOTES

- All drawings to be read in conjunction with all engineers documentation and specification.
 Contractor to ensure all new building works, new fittings and fixtures are installed to the current BCA, Australian Standards and Work Cover Regulations.
 The Contractor shall use figured dimensions in preference to scaled dimensions. All dimensions shall be verified on site by the Contractors prior to commencing any work or preparing shop drawings.
 All materials are to be used in accordance with manufacturer's specifications and instructions, and to comply with relevant Australian Standards.
 Partition set-out to be approved by Project Manager on-site prior to construction.
 COPYRIGHT These drawings and the designs are the property of Liteco project and must not be used, retained or copied without written permission of Liteco project.

				TITLE	DRAWING NO.	
С	11.09.2020	JC	DESIGN APPROVAL	SIDE PERSPECTIVE 2		0005
В	24.08.2020	JC	DESIGN APPROVAL		SCALE	NA @ A3
А	30.07.2020	JC	DESIGN APPROVAL	DRAWN BY JC	CHECKED	JC
ISSUE	DATE	INITIALS	REVISION DETAIL	CLIENT APPROVAL	ISSUE	С





CLIENT

YOGURTBERRY

WESTFIELD WARRINGAH MALL KIOSK 25K1

NOTES

All drawings to be read in conjunction with all engineers documentation and specification.
 Contractor to ensure all new building works, new fittings and fixtures are installed to the current BCA, Australian Standards and Work Cover Regulations.
 The Contractor shall use figured dimensions in preference to scaled dimensions. All dimensions shall be verified on site by the Contractors prior to commencing any work or preparing shop drawings.
 All materials are to be used in accordance with manufacturer's specifications and instructions, and to comply with relevant Australian Standards.
 Partition set-out to be approved by Project Manager on-site prior to construction.
 COPYRIGHT These drawings and the designs are the property of Liteco project and must not be used, retained or copied without written permission of Liteco project.

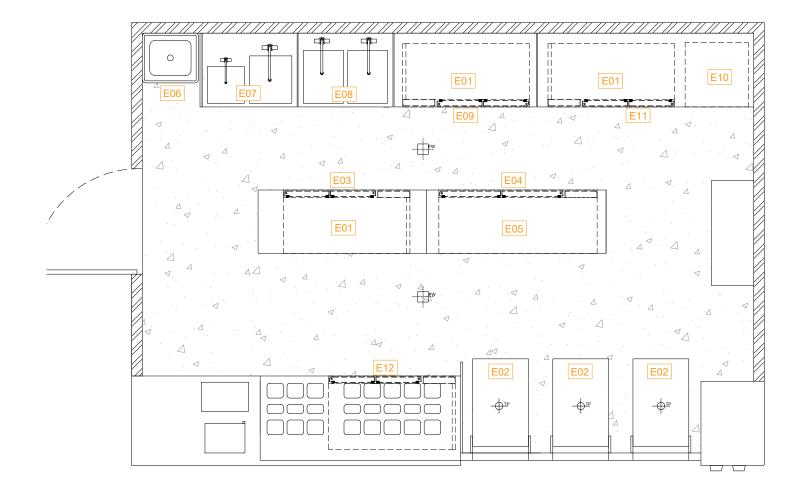
				TITLE	DRAWING NO.	
С	11.09.2020	JC	DESIGN APPROVAL	REAR PERSPECTIVE		0006
В	24.07.2020	JC	DESIGN APPROVAL		SCALE	NA @ A3
А	30.07.2020	JC	DESIGN APPROVAL	DRAWN BY JC	CHECKED	JC
ISSUE	DATE	INITIALS	REVISION DETAIL	CLIENT APPROVAL	ISSUE	С

SCENTRE GROUP	APPROVED DESIGN CONCEPT			
DATE:	17/09/2020	VERSION: 2		
WESTFIELD:	Warringah Mall			
SHOP:	25K1			
RETAIL DESIGN	Lana Munro			
MANAGER:	Lana Munio			

layout and signage shown in these plans. Scentre Group notations iayout and signage snown in these plans. Scentre Group notations including comments and handwritten changes must be compilied with. ENGINEER'S CERTIFICATE REQUIRED TO VERIFY STRUCTURAL ADEQUACY. SHOPFITTERS MUST KEEP A COPY OF THESE SCENTRE GROUP STAMPED DRAWINGS ON SITE AT ALL TIMES. (DESTROY ALL PREVIOUS ISSUES AND ALL UNSTAMPED DRAWINGS)

NOTE:
ALL EQUIPMENT ARE TO BE CONFIRMED & APPROVE BY CLIENT

ITEM	DESCRIPTION OF ITEM	QTY	SUPPLIER	SIZE
E01	SUR12-2 UNDER COUNTER SOLID DOOR FRIDGE	3	SKIPIO	1200W x 600D x 855H
E02	YOGURTMACHINE	3	BY CLIENT	530W x 832D x 1500H
E03	MODULAR S/S WORK BENCH	1	BY BUILDER	1600W x 600D x 900H
E04	MODULAR S/S WORK BENCH	1	BY BUILDER	1700W x 600D x 900H
E05	SUR15-2 UNDER COUNTER SOLID DOOR FRIDGE	1	SKIPIO	1500W x 600D x 855H
E06	3 MONKEEZ AB-CS-L CLEANER SINK WITH BRACKET	1	BY BUILDER	532W x 472D x 480H
E07	HAND BASIN & PREP SINK S/S BENCH WITH DOOR (WITH SPLASHBACK)	1	BY BUILDER	900W x 700D x 900H
E08	DOUBLE SINK S/S BENCH WITH DOOR (WITH SPLASHBACK)	1	BY BUILDER	900W x 700D x 900H
E09	MODULAR S/S WORK BENCH (WITH SPLASHBACK)	1	BY BUILDER	1350W x 700D x 900H
E10	SCOTSMAN ECS 86 AS U/B ICE MAKER	1	BY BUILDER	531W x 600D x 825H
E11	MODULAR S/S WORK BENCH (WITH SPLASHBACK)	1	BY BUILDER	2050W x 700D x 900H
E12	UNDER BENCH TOPPING FRIDGE	1	BY CLIENT	



41	LITECO	
-	STUDIO	

suite 42, Level 7, 591 P (+61 2) 8068 1755 F (+61 2) 9264 8787	George St, Sydney
joel@liteco.com.au	

CLIENT
YOGURTBERRY
PROJECT

WESTFIELD WARRINGAH MALL KIOSK 25K1

- NOTES

- All drawings to be read in conjunction with all engineers documentation and specification.
 Contractor to ensure all new building works, new fittings and fixtures are installed to the current BCA, Australian Standards and Work Cover Regulations.
 The Contractor shall use figured dimensions in preference to scaled dimensions. All dimensions shall be verified on site by the Contractors prior to commencing any work or preparing shop drawings.
 All materials are to be used in accordance with manufacturer's specifications and instructions, and to comply with relevant Australian Standards.
 Partition set-out to be approved by Project Manager on-site prior to construction.
 COPYRIGHT These drawings and the designs are the property of Liteco project and must not be used, retained or copied without written permission of Liteco project.

					TITLE	DRAWING NO.		
	С	02.09.2020	JC	DESIGN APPROVAL	EQUIPMENT SCHEDULE		0007	
ant	В	27.08.2020	JC	DESIGN APPROVAL		SCALE	NA @ A3	
ed	А	30.07.2020	JC	DESIGN APPROVAL	DRAWN BY JC	CHECKED	JC	
su	ISSUE	DATE	INITIALS	REVISION DETAIL	CLIENT APPROVAL	ISSUE	С	

CODE	ITEM	DESCRIPTION / FINISH	SUPPLIER	NOTE
F1		ALTRO STRONGHOLD ABYSS K3001 GENERAL FLOORING	ALTRO	ANY SUBSTITUTION MATERIAL TO BE APPROVED BY DESIGNER PRIOR CONSTRUCTION
T1		VOGUE SYSTEM GHIACCIO SATIN 100x100 PINK GROUT GENERAL WALL	CLASSIC CERAMIC	ANY SUBSTITUTION MATERIAL TO BE APPROVED BY DESIGNER PRIOR CONSTRUCTION
T2		VOGUE SYSTEM PERLA SATIN 100x100 PINK GROUT GENERAL WALL	CLASSIC CERAMIC	ANY SUBSTITUTION MATERIAL TO BE APPROVED BY DESIGNER PRIOR CONSTRUCTION
S1>		HI-MACS SOLID SURFACE DIAMOND WHITE WHITE WALL & COUNTER TOP	BUILDER	ANY SUBSTITUTION MATERIAL TO BE APPROVED BY DESIGNER PRIOR CONSTRUCTION
MT		PERFORATED SHEET PINK POWDER COATED FINISH COUNTER FASCIA	BUILDER	ANY SUBSTITUTION MATERIAL TO BE APPROVED BY DESIGNER PRIOR CONSTRUCTION
		SAN JAMAR CUP DISPENSAR QUANTITY: 4 SIZE TBC WITH CLIENT	NISBETS	ANY SUBSTITUTION MATERIAL TO BE APPROVED BY DESIGNER PRIOR CONSTRUCTION

SCENTRE GROUP	APPROVED D	DESIGN CONCEPT	
DATE:	17/09/2020	VERSION: 2	
WESTFIELD:	Warringah Mall		
SHOP:	25K1		
RETAIL DESIGN MANAGER:	Lana Munro		

MANAGER:

Consent of the concept is granted to the lessee for the shopfront, shop layout and signage shown in these plans. Scentre Group notations including comments and handwritten changes must be complied with.

ENGINEER'S CERTIFICATE REQUIRED TO VERIFY STRUCTURAL ADEQUACY, SHOPPITTERS MUST KEEP A COPY OF THESE SCENTRE GROUP STAMPED DRAWINGS ON SITE AT ALL TIMES. (DESTROY ALL PREVIOUS ISSUES AND ALL UNSTAMPED DRAWINGS)

41	L	T	E	CO
-	ST	U	DI	0

suite 42, Level 7, 591 George St, Sydney
P (+61 2) 8068 1755
F (+61 2) 9264 8787
joel@liteco.com.au

CLIENT YOGURTBERRY

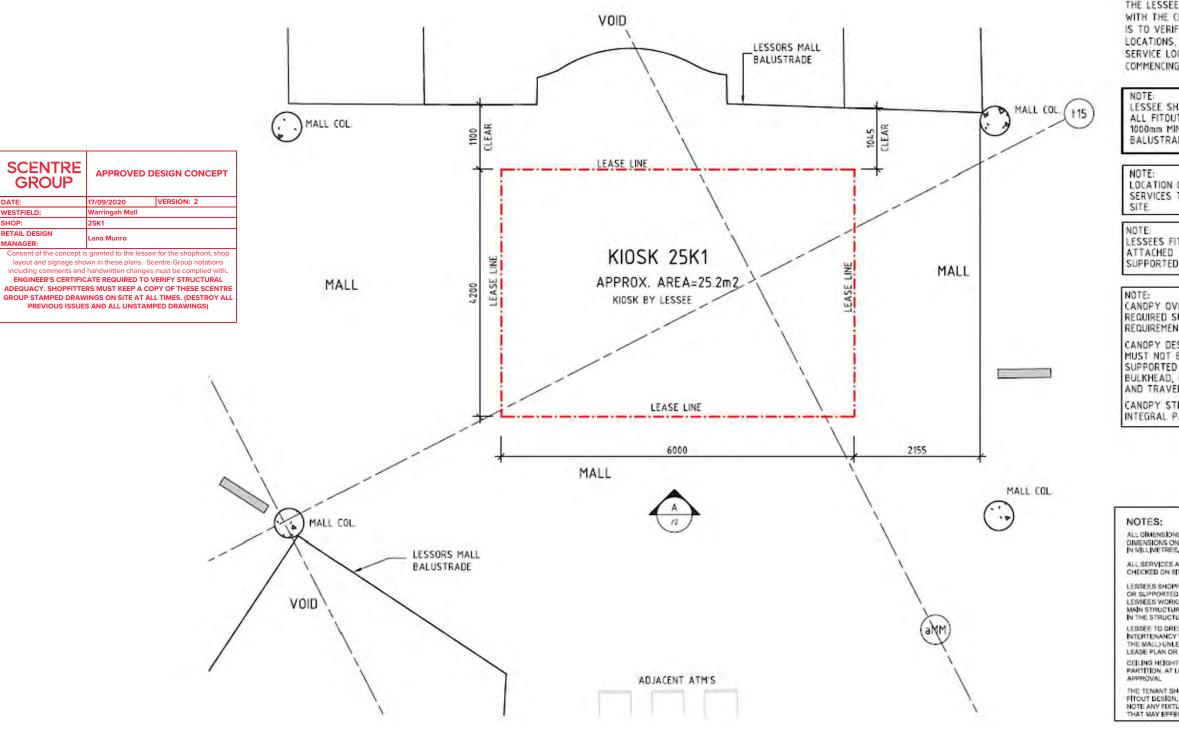
WESTFIELD WARRINGAH MALL KIOSK 25K1

NOTES

All drawings to be read in conjunction with all engineers documentation and specification.
Contractor to ensure all new building works, new fittings and fixtures are installed to the current BCA, Australian Standards and Work Cover Regulations.
The Contractor shall use figured dimensions in preference to scaled dimensions. All dimensions shall be verified on site by the Contractors prior to commencing any work or preparing shop drawings.

All materials are to be used in accordance with manufacturer's specifications and instructions, and to comply with relevant Australian Standards.
Partition set-out to be approved by Project Manager on-site prior to construction.
COPYRIGHT These drawings and the designs are the property of Liteco project and must not be used, retained or copied without written permission of Liteco project.

				TITLE	DRAWING NO.	
				MATERIAL SCHEDULE		8000
В	24.08.2020	JC	DESIGN APPROVAL		SCALE	NA @ A3
А	30.07.2020	JC	DESIGN APPROVAL	DRAWN BY JC	CHECKED	JC
ISSUE	DATE	INITIALS	REVISION DETAIL	CLIENT APPROVAL	ISSUE	В



THE LESSEE'S DESIGNER IN CONJUNCTION WITH THE CENTRES FACILITIES MANAGER IS TO VERIFY ALL DIMENSIONS, COLUMN LOCATIONS, ADJ STRUCTURES, FINISHES & SERVICE LOCATIONS, PRIOR TO COMMENCING DESIGN DOCUMENTATION.

NOTE: LESSEE SHALL SETBACK ALL FITOUT FIXTURES 1000mm MIN. FROM EDGE OF BALUSTRADE/HANDRAIL TO VOID.

LOCATION OF EXISTING STANDARD SERVICES TO BE CONFIRMED ON SITE.

LESSEES FITOUT NOT TO BE ATTACHED TO AND/OR SUPPORTED FROM MALL COLUMN.

CANOPY OVER KIOSK MAY BE REQUIRED SUBJECT TO COUNCIL REQUIREMENTS.

CANOPY DESIGN/CONSTRUCTION MUST NOT BE FIXED TO OR SUPPORTED FROM MALL COLUMN, BULKHEAD, CEILING, ESCALATOR AND TRAVELATOR.

CANOPY STRUCTURE TO BE AN INTEGRAL PART OF KIOSK.

ALL DIMENSIONS TO BE CHECKED ON SITE WRITTEN DIMENSIONS ONLY TO BE USED, ALL DIMENSIONS ARE IN MILL WETRES.

ALL SERVICES ARE INDICATIVE ONLY AND SHOULD BE CHECKED ON SITE.

LESSES SHOPPRONT IS NOT TO BE ATTACHED TO, OR SUPPORTED FROM LESSORS BULCHEAD ALL LESSES WORKS TO BE SUPPORTED ONLY FROM MAIN STRUCTURE OVER AND ALLOW FOR MOVEMENT IN THE STRUCTURE

LESSEE TO DRESS THE END OF THE RIGHT HAND INTERTEMANCY WALL (LOOKING AT THE SHOP FROM THE MALL) UNLESS NOTED OTHERWISE ON THE LEASE PLAN OR AGREED BY THE LESSOR

CELLING HEIGHT MAY BE ABOVE INTERTENANCY PARTITION, AT LESSEE'S COST WITH LESSORS

THE TENANT SHOULD, BEFORE PROCEEDING WITH FITOUT DESIGN, SITE SURVEY THE PREMISES AND NOTE ANY FIXTURES OR CHANGE IN FLOOR LEVELS THAT WAY EFFECT THEIR DESIGN

41	LITECO	3
-	STUDIO	

suite 42, Level 7, 591 George St, Sydney P (+61 2) 8068 1755 F (+61 2) 9264 8787 joel@liteco.com.au

YOGURTBERRY

WESTFIELD WARRINGAH MALL KIOSK 25K1

All drawings to be read in conjunction with all engineers documentation and specification.
 Contractor to ensure all new building works, new fittings and fixtures are installed to the current BCA, Australian Standards and Work Cover Regulations.
 The Contractor shall use figured dimensions in preference to scaled dimensions. All dimensions shall be verified on site

by the Contractors prior to commencing any work or preparing shop drawings.

•	All materials are to be used in accordance with manufacturer's specifications and instructions, and to comply with relevant
	Australian Standards.
•	Partition set-out to be approved by Project Manager on-site prior to construction.
•	COPYRIGHT These drawings and the designs are the property of Liteco project and must not be used, retained or copied
	without written permission of Liteco project.

				TITLE	DRAWING NO.	
				LEASE PLAN		0100
				9	SCALE	1:25 @ A3
А	30.07.2020	JC	DESIGN APPROVAL	DRAWN BY JC	CHECKED	JC
ISSUE	DATE	INITIALS	REVISION DETAIL	CLIENT APPROVAL	ISSUE	Α

LEGEND:

OUT OF SCOPE

EXISTING WALL

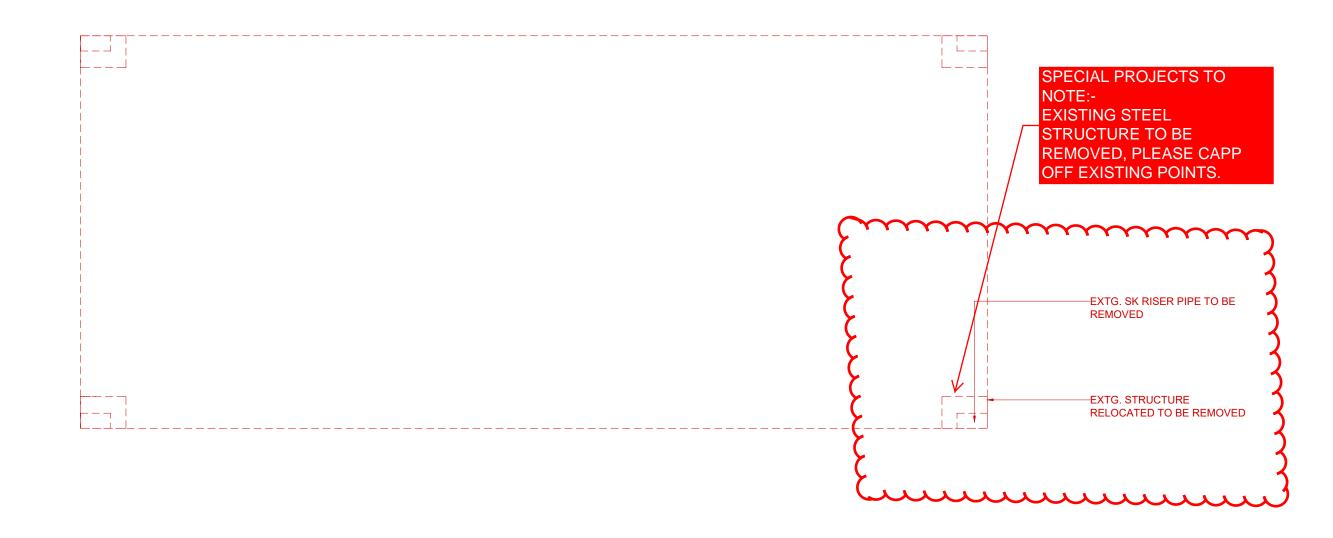
RELOCATED WORK

NOTE:

EXTG. STEEL STRUCTURE TO BE REMOVED. ANY EXISTING SERVICES TO BE RELOCATED TO THIS LOCATION REQUIRED.

SCENTRE GROUP	APPROVED DESIGN CONCEP		
DATE:	17/09/2020	VERSION: 2	
WESTFIELD:	Warringah Mall		
SHOP:	25K1		
RETAIL DESIGN MANAGER:	Lana Munro		

Consent of the concept is granted to the lessee for the shopfront, shop layout and signage shown in these plans. Scentre Group notations including comments and handwritten changes must be compiled with. ENGINEER'S CERTIFICATE REQUIRED TO VERIFY STRUCTURAL ADEQUACY. SHOPFITTERS MUST KEEP A COPY OF THESE SCENTRE GROUP STAMPED DRAWINGS ON SITE AT ALL TIMES, (DESTROY ALL PREVIOUS ISSUES AND ALL UNSTAMPED DRAWINGS)





suite 42, Level 7, 591 George St, Sydney P (+61 2) 8068 1755 F (+61 2) 9264 8787 joel@liteco.com.au

YOGURTBERRY

WESTFIELD WARRINGAH MALL KIOSK 25K1

All drawings to be read in conjunction with all engineers documentation and specification.
 Contractor to ensure all new building works, new fittings and fixtures are installed to the current BCA, Australian Standards and Work Cover Regulations.
 The Contractor shall use figured dimensions in preference to scaled dimensions. All dimensions shall be verified on site by the Contractors prior to commencing any work or preparing shop drawings.
 All materials are to be used in accordance with manufacturer's specifications and instructions, and to comply with relevant Australian Strandard.

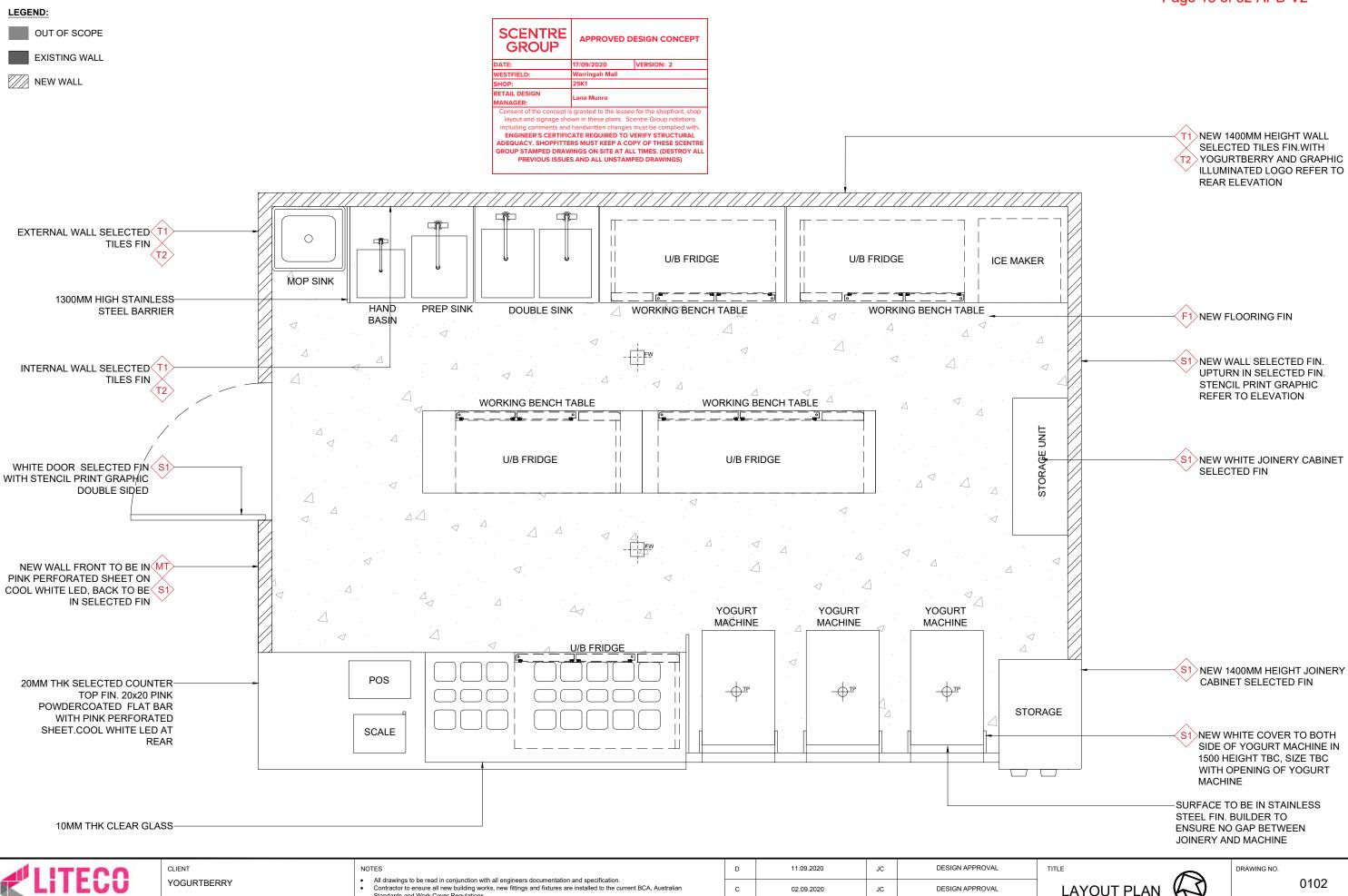
Australian Standards.

Australian Standards.

Partition set-out to be approved by Project Manager on-site prior to construction.

COPYRIGHT These drawings and the designs are the property of Liteco project and must not be used, retained or copied without written permission of Liteco project.

					TITLE	DRAWING NO.	
	С	11.09.2020	JC	DESIGN APPROVAL	DEMOLITION PLAN		0101
nt	В	24.08.2020	JC	DESIGN APPROVAL		SCALE	1:25 @ A3
ad	А	30.07.2020	JC	DESIGN APPROVAL	DRAWN BY JC	CHECKED	JC
ed	ISSUE	DATE	INITIALS	REVISION DETAIL	CLIENT APPROVAL	ISSUE	С



CLIENT
YOGURTBERRY

All drawings to be read in conjunction with all engineers documentation and specification.
Contractor to ensure all new building works, new fittings and fixtures are installed to the current BCA, Australian
Standards and Work Cover Regulations.
The Contractor shall use figured dimensions in preference to scaled dimensions in preference to scaled dimensions. All dimensions shall be verified on site
by the Contractors prior to commencing any work or preparing shop drawings.
The Contractor shall use figured dimensions in preference to scaled dimensions, and to comply with relevant
Australian Standards.
Australian Standards.
Priority 29248 48787
Feld 13) 29248 4878
Feld 13) 29248 48787
Feld 13) 292

0103

1:25 @ A3

JC

LEGEND:

OUT OF SCOPE

EXISTING WALL

NEW WALL

NOTE:

ALL DIMENSION TO BE CONFIRMED ON SITE PRIOR CONSTRUCTION



Including comments and nanowneer changes must be complete with ENGINEER'S CERTIFICATE REQUIRED TO VERIFY STRUCTURAL ADEQUACY. SHOPFITTERS MUST KEEP A COPY OF THESE SCENTRE GROUP STAMPED DRAWINGS ON SITE AT ALL TIMES. (DESTROY ALL

PREVIOUS ISSUES AND ALL UNSTAMPED DRAWINGS) 5206 \circ √ 400 1600 1098 1700 1000 ໌01ີ 0204 902 230 230 **→**TP 800 3118 600 2280 01 0200

41	L		1	1		C	0
	S	T	U	D	I	0	

suite 42, Level 7, 591 George St, Sydney P (+61 2) 8068 1755 F (+61 2) 9264 8787 joel@liteco.com.au

CLIENT YOGURTBERRY

WESTFIELD WARRINGAH MALL KIOSK 25K1

All drawings to be read in conjunction with all engineers documentation and specification.
Contractor to ensure all new building works, new fittings and fixtures are installed to the current BCA, Australian Standards and Work Cover Regulations.
The Contractor shall use figured dimensions in preference to scaled dimensions. All dimensions shall be verified on site by the Contractors prior to commencing any work or preparing shop drawings.

All materials are to be used in accordance with manufacturer's specifications and instructions, and to comply with relevant

Australian Standards.

Australian Standards.

Partition set-out to be approved by Project Manager on-site prior to construction.

COPYRIGHT These drawings and the designs are the property of Liteco project and must not be used, retained or copied without written permission of Liteco project.

D	11.09.2020	JC	DESIGN APPROVAL	TITLE	DRAWING NO.
С	02.09.2020	JC	DESIGN APPROVAL	DIMENSION PLAN	
В	24.08.2020	JC	DESIGN APPROVAL		SCALE
A	30.07.2020	JC	DESIGN APPROVAL	DRAWN BY JC	CHECKED
ISSUE	DATE	INITIALS	REVISION DETAIL	CLIENT APPROVAL	ISSUE

APPROVED DESIGN CONCEPT

DRAWING NO.

SCALE

0104

1:25 @ A3

SCENTRE

GROUP

WESTFIELD:

LEGEND:

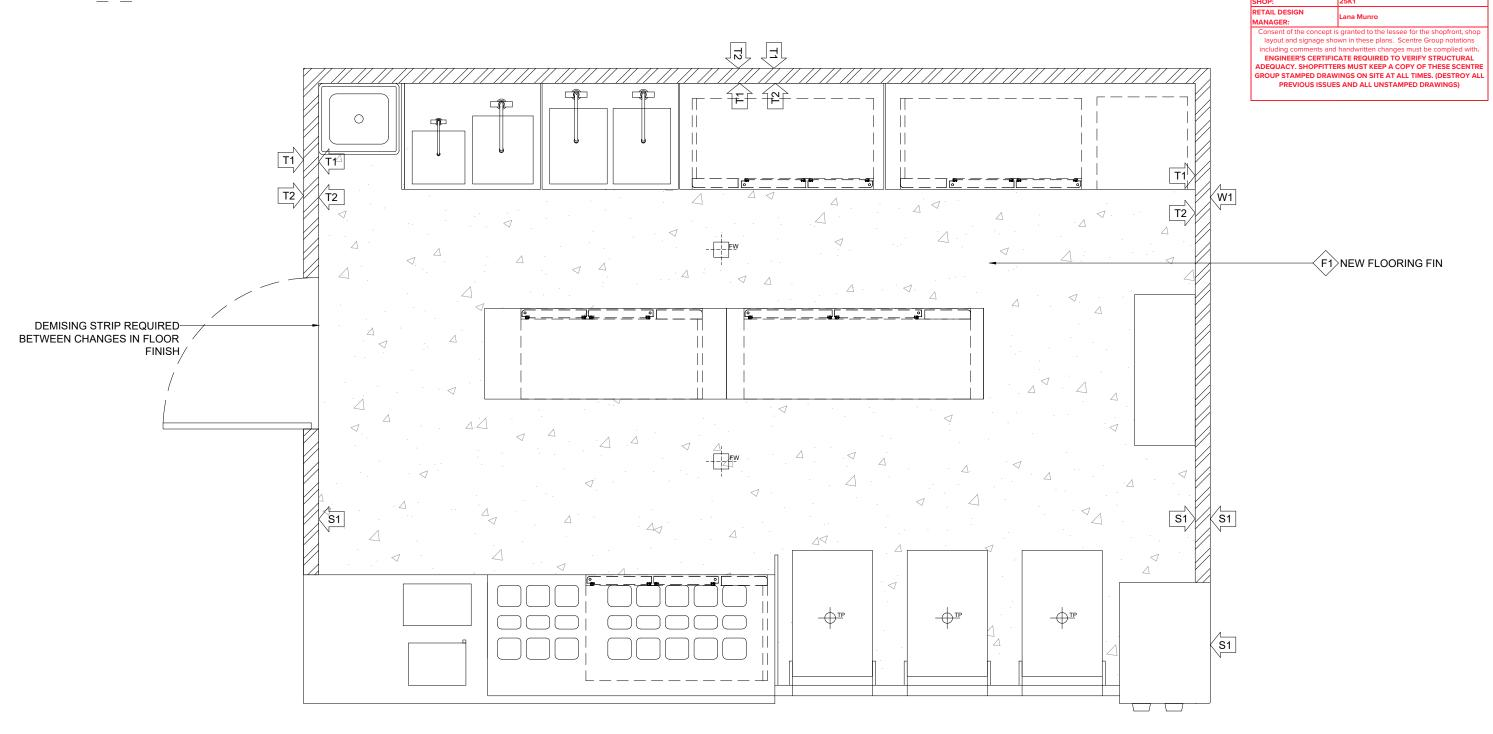
OUT OF SCOPE

EXISTING WALL

NEW WALL

NOTE:

POSITION OF $\underline{\textbf{T1}}$ & $\underline{\textbf{T2}}$ TILES REFER TO ELEVATION



41	L		1	1		C	0
	S	T	U	D	1	0	

suite 42, Level 7, 591 George St, Sydney P (+61 2) 8068 1755 F (+61 2) 9264 8787 joel@liteco.com.au

CLIENT YOGURTBERRY

WESTFIELD WARRINGAH MALL KIOSK 25K1

All drawings to be read in conjunction with all engineers documentation and specification.
Contractor to ensure all new building works, new fittings and fixtures are installed to the current BCA, Australian Standards and Work Cover Regulations.
The Contractor shall use figured dimensions in preference to scaled dimensions. All dimensions shall be verified on site by the Contractors prior to commencing any work or preparing shop drawings.

All materials are to be used in accordance with manufacturer's specifications and instructions, and to comply with relevant Australian Standards.

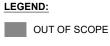
Australian Standards.

Partition set-out to be approved by Project Manager on-site prior to construction.

COPYRIGHT These drawings and the designs are the property of Liteco project and must not be without written permission of Liteco project.

nd to comply with relevant	
e used, retained or copied	Α
e used, retained or copied	

D	11.09.2020	JC	DESIGN APPROVAL	TITLE	
С	02.09.2020	JC	DESIGN APPROVAL	FINISHES PLAN	(4)
В	24.08.2020	JC	DESIGN APPROVAL		<u> </u>
A	30.07.2020	JC	DESIGN APPROVAL	DRAWN BY JC	
ISSUE	DATE	INITIALS	REVISION DETAIL	CLIENT APPROVAL	



EXISTING WALL

NEW WALL

ALL ELECTRICAL TO BE INSTALLED TO THE BCA & AUSTRALIAN

BUILDER TO FOLLOW MANUFACTURE INSTRUCTIONS FOR ALL EQUIPMENT INSTALLED

BUILDER TO ALLOW FOR CABLE PORTS IN COUNTER TO ACCESS GPO AS REQUIRED. COLOUR OF CABLE PORTS TO MATCH JOINERY

ENSURE DEDICATED POWER IS PROVIDED TO ALL SIGNAGE & EQUIPMENT

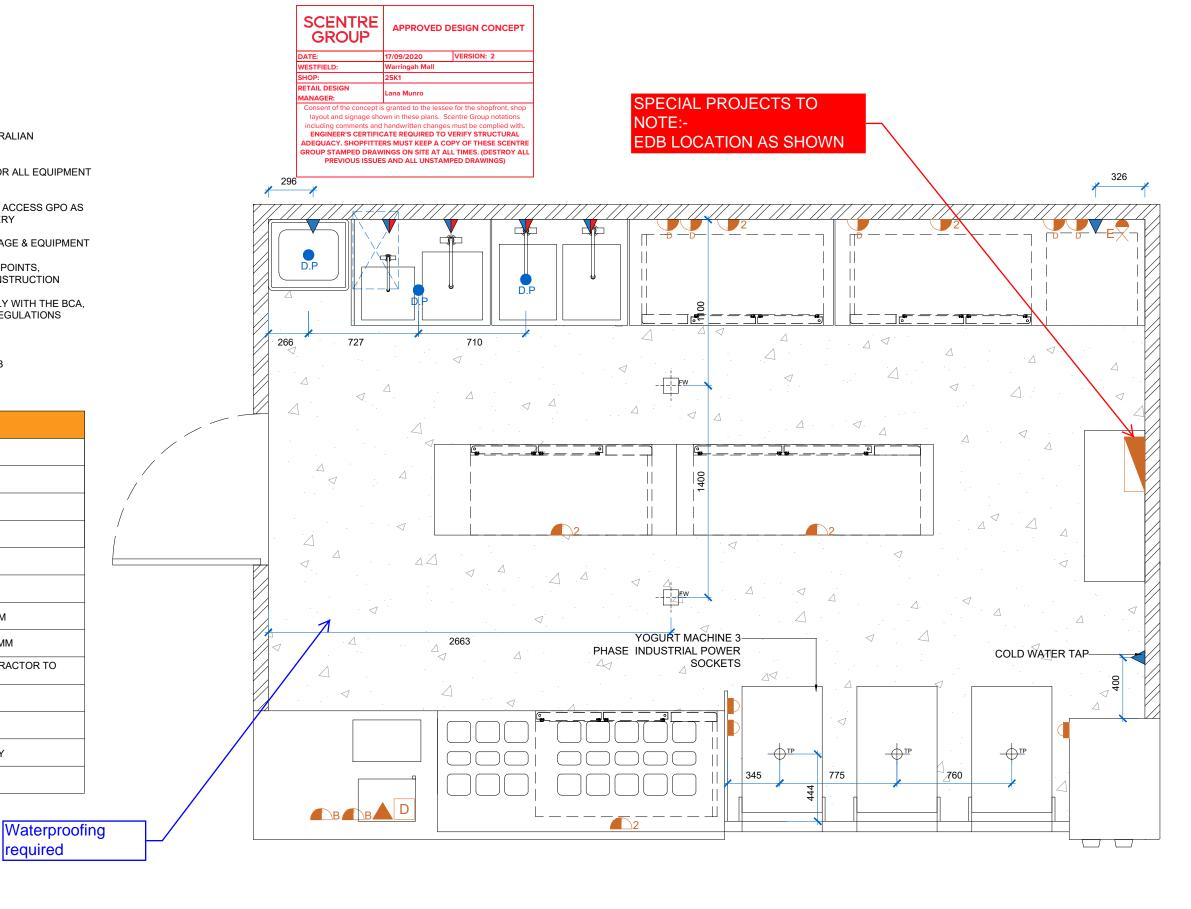
BUILDER AND CONTRACTOR TO CHECK ALL HYDRAULIC POINTS, LOCATION AND DIMENSION FOR SUITABILITY PRIOR CONSTRUCTION

ALL WORKS TO BE A HIGH STANDARD AND MUST COMPLY WITH THE BCA, AUSTRALIAN STANDARDS AND ALL OTHER RELEVANT REGULATIONS

ALL CORE HOLE SIZE REQUIRED 100MM

ALL 3 TUNDISH POINT REQUIRED TRAP UNDER THE SLAB

LEGEND	DESCRIPTION OF ITEM
D.P	DRAINAGE POINT
<u> </u>	COLD AND HOT WATER CONNECTION
A	COLD WATER CONNECTION
ТР	TUNDISH POINT
- FW	FLOOR WASTE
	TELEPHONE OUTLET
2	DOUBLE GPO ABOVE FLOOR APPOX 300MM
	DOUBLE GPO ABOVE BENCH APPOX 1000MM
E	DOUBLE GPO TO SUIT EQUIPMENT, CONTRACTOR TO ENSURE SUITABLE AMPS
	PHASE INDUSTRIAL POWER SOCKETS FOR YOGURT MACHINE
D	DATA POINT
Д В	DOUBLE GPO UNDER BENCH FOR JOINERY
	ELECTRIC DISTRIBUTION BOARD





suite 42, Level 7, 591 George St, Sydney P (+61 2) 8068 1755 F (+61 2) 9264 8787 joel@liteco.com.au

YOGURTBERRY

WESTFIELD WARRINGAH MALL KIOSK 25K1

required

All drawings to be read in conjunction with all engineers documentation and specification.

Contractor to ensure all new building works, new fittings and fixtures are installed to the current BCA, Australian Standards and Work Cover Regulations.

The Contractor shall use figured dimensions in preference to scaled dimensions. All dimensions shall be verified on site by the Contractors prior to commencing any work or preparing shop drawings.

All materials are to be used in accordance with manufacturer's specifications and instructions, and to comply with relevant Australian Standards.

Partition set-out to be approved by Project Manager on-site prior to construction.

COPYRIGHT These drawings and the designs are the property of Liteco project and must not be used, retained or copied without written permission of Liteco project.

D	11.09.2020	JC	DESIGN APPROVAL	TITLE	DRAWING NO.	
С	02.09.2020	JC	DESIGN APPROVAL	ELECTRICAL &		0105
В	24.08.2020	JC	DESIGN APPROVAL	HYDRAULIC PLAN	SCALE	1:25 @ A3
А	30.07.2020	JC	DESIGN APPROVAL	DRAWN BY JC	CHECKED	JC
ISSUE	DATE	INITIALS	REVISION DETAIL	CLIENT APPROVAL	ISSUE	D

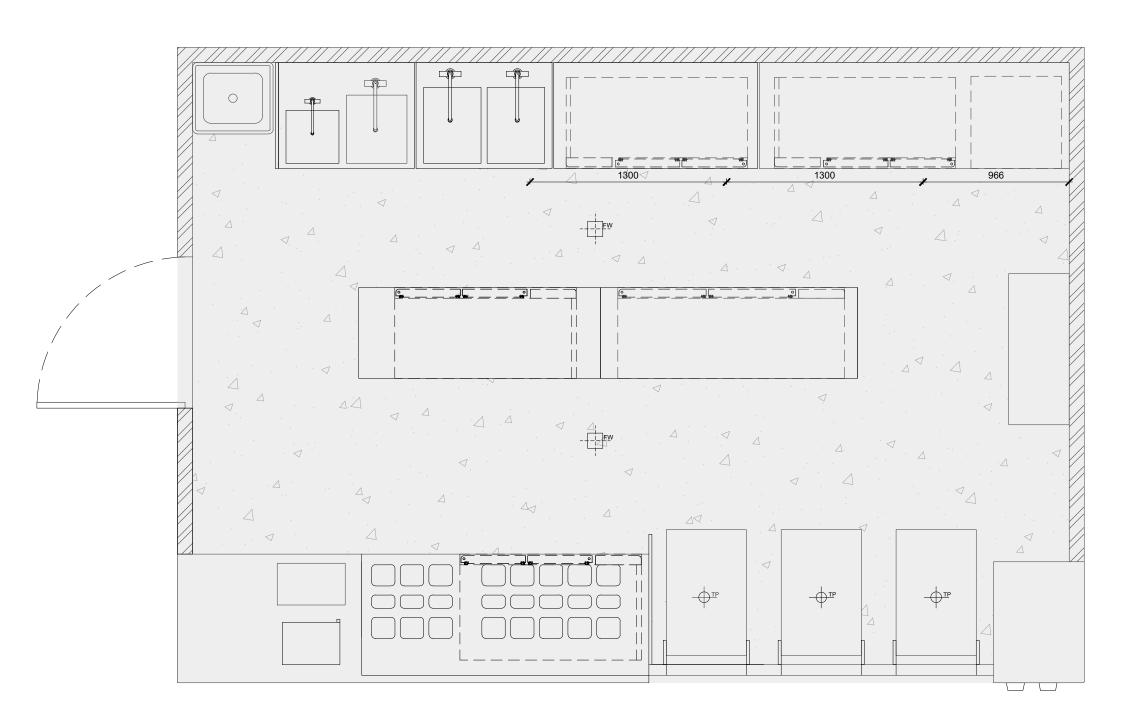
LEGEND:

OUT OF SCOPE

EXISTING WALL

NEW WALL

NO LIGHTS ADDED TO ANY CEILING PLAN



SCENTRE GROUP	APPROVED D	ESIGN CONCEPT			
DATE:	17/09/2020	VERSION: 2			
WESTFIELD:	Warringah Mall				
SHOP:	25K1				
RETAIL DESIGN MANAGER:	Lana Munro				
Consent of the concept is granted to the lessee for the shopfront, she layout and signage shown in these plans. Scentre Group notations					

including comments and handwritten changes must be complied with.
ENGINEER'S CERTIFICATE REQUIRED TO VERIFY STRUCTURAL
ADEQUACY. SHOPFITTERS MUST KEEP A COPY OF THESE SCENTRE
GROUP STAMPED DRAWINGS ON SITE AT ALL TIMES. (DESTROY ALL
PREVIOUS ISSUES AND ALL UNSTAMPED DRAWINGS)



CLILIVI	
YOGURTBERRY	

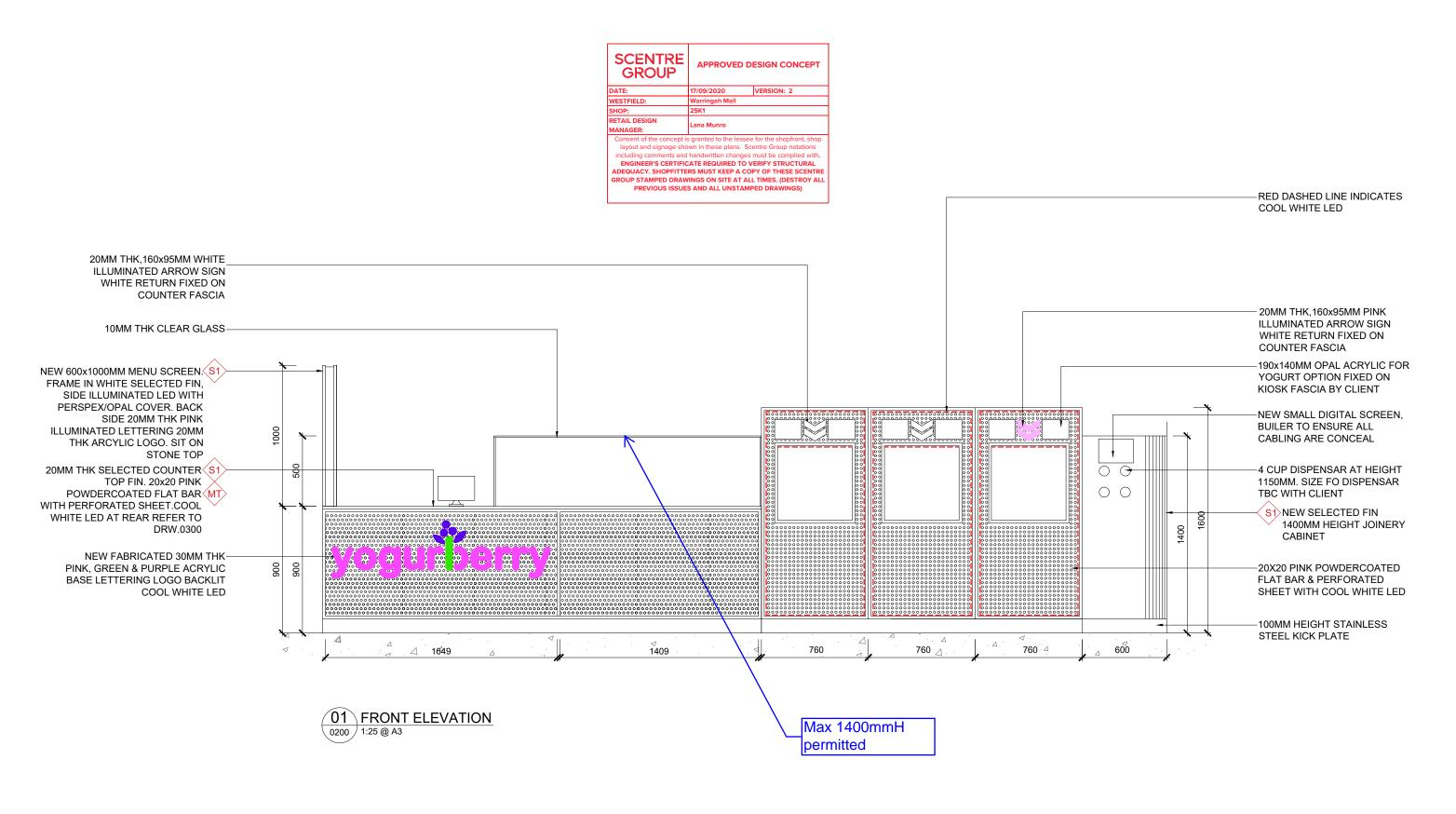
WESTFIELD WARRINGAH MALL KIOSK 25K1

All drawings to be read in conjunction with all engineers documentation and specification.
Contractor to ensure all new building works, new fittings and fixtures are installed to the current BCA, Australian Standards and Work Cover Regulations.
The Contractor shall use figured dimensions in preference to scaled dimensions. All dimensions shall be verified on site by the Contractors prior to commencing any work or preparing shop drawings.
All materials are to be used in accordance with manufacturer's specifications and instructions, and to comply with relevant Australian Standards.

Partitions et aut to be approved by Perior Manager on site prior to construction.

•	Partition set-out to be approved by Project Manager on-site prior to construction.
•	COPYRIGHT These drawings and the designs are the property of Liteco project and must not be used, retained or copied
	without written permission of Liteco project.

					TITLE		DRAWING NO.	
	С	11.09.2020	JC	DESIGN APPROVAL	CEILING PLAN	(L)		0106
ite vant	В	24.08.2020	JC	DESIGN APPROVAL		9	SCALE	1:25 @ A3
niod	А	30.07.2020	JC	DESIGN APPROVAL	DRAWN BY JC		CHECKED	JC
pied	ISSUE	DATE	INITIALS	REVISION DETAIL	CLIENT APPROVAL		ISSUE	С





YOGURTBERRY

WESTFIELD WARRINGAH MALL KIOSK 25K1

NO	120
•	All drawings to be read in conjunction with all engineers documentation and specification.

- Contractor to ensure all new building works, new fittings and fixtures are installed to the current BCA, Australian
- Standards and Work Cover Regulations.


 The Contractor shall use figured dimensions in preference to scaled dimensions. All dimensions shall be verified on site by the Contractors prior to commencing any work or preparing shop drawings.

 All materials are to be used in accordance with manufacturer's specifications and instructions, and to comply with relevant
- Australian Standards
- Australian Standards.

 Partition set-out to be approved by Project Manager on-site prior to construction.

 COPYRIGHT These drawings and the designs are the property of Liteco project and must not be used, retained or copied without written permission of Liteco project.

	D	11.09.2020	JC	DESIGN APPROVAL	TITLE	DRAWING NO.	
	С	02.09.2020	JC	DESIGN APPROVAL	FRONT ELEVATION		0200
:	В	24.08.2020	JC	DESIGN APPROVAL		SCALE	1:25 @ A3
	Α	29.05.2020	JC	DESIGN APPROVAL	DRAWN BY JC	CHECKED	JC
	ISSUE	DATE	INITIALS	REVISION DETAIL	CLIENT APPROVAL	ISSUE	D





YOGURTBERRY

WESTFIELD WARRINGAH MALL KIOSK 25K1

All drawings to be read in conjunction with all engineers documentation and specification.
Contractor to ensure all new building works, new fittings and fixtures are installed to the current BCA, Australian Standards and Work Cover Regulations.
The Contractor shall use figured dimensions in preference to scaled dimensions. All dimensions shall be verified on site by the Contractors price to companying any work or preparing shon drawings.

by the Contractors prior to commencing any work or preparing shop drawings.
All materials are to be used in accordance with manufacturer's specifications and instructions, and to comply with relevant
Australian Standards.
Partition set-out to be approved by Project Manager on-site prior to construction.
COPYRIGHT These drawings and the designs are the property of Liteco project and must not be used, retained or copied
without written permission of Liteco project.

				TITLE	DRAWING NO.	
С	24.08.2020	JC	DESIGN APPROVAL	REAR ELEVATION		0201
В	24.08.2020	JC	DESIGN APPROVAL		SCALE	1:25 @ A3
А	29.05.2020	JC	DESIGN APPROVAL	DRAWN BY JC	CHECKED	JC
ISSUE	DATE	INITIALS	REVISION DETAIL	CLIENT APPROVAL	ISSUE	С



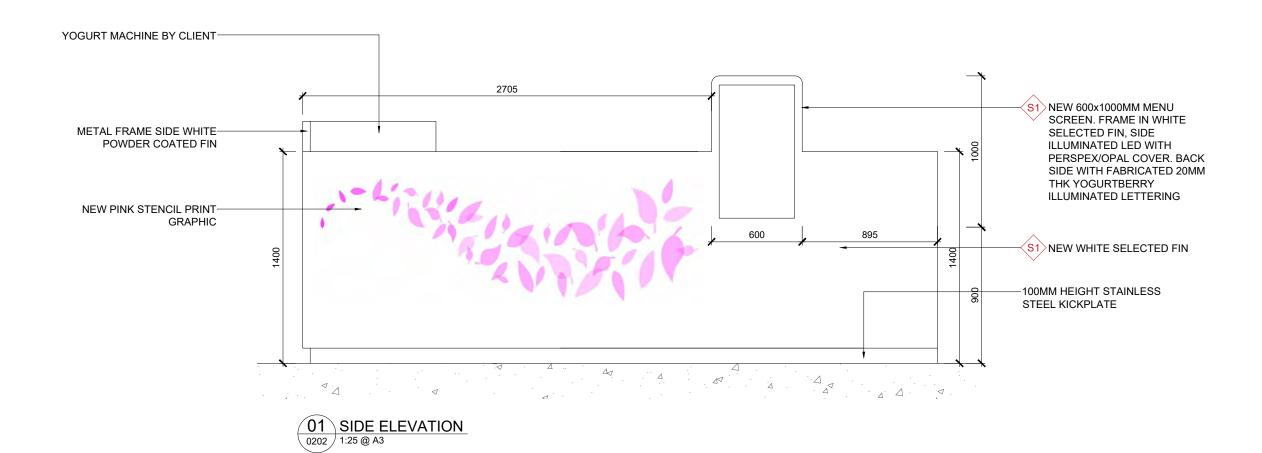
Consent of the concept is granted to the lessee for the shopfront, layout and signage shown in these plans. Scentre Group notation including comments and handwritten changes must be complied with.

ENGINEER'S CERTIFICATE REQUIRED TO VERIFY STRUCTURAL

ADEQUACY. SHOPFITTERS MUST KEEP A COPY OF THESE SCENTRE

GROUP STAMPED DRAWINGS ON SITE AT ALL TIMES. (DESTROY ALL

PREVIOUS ISSUES AND ALL UNSTAMPED DRAWINGS)





suite 42, Level 7, 591 George St, Sydney P (+61 2) 8068 1755 F (+61 2) 9264 8787 joel@liteco.com.au

YOGURTBERRY

WESTFIELD WARRINGAH MALL KIOSK 25K1

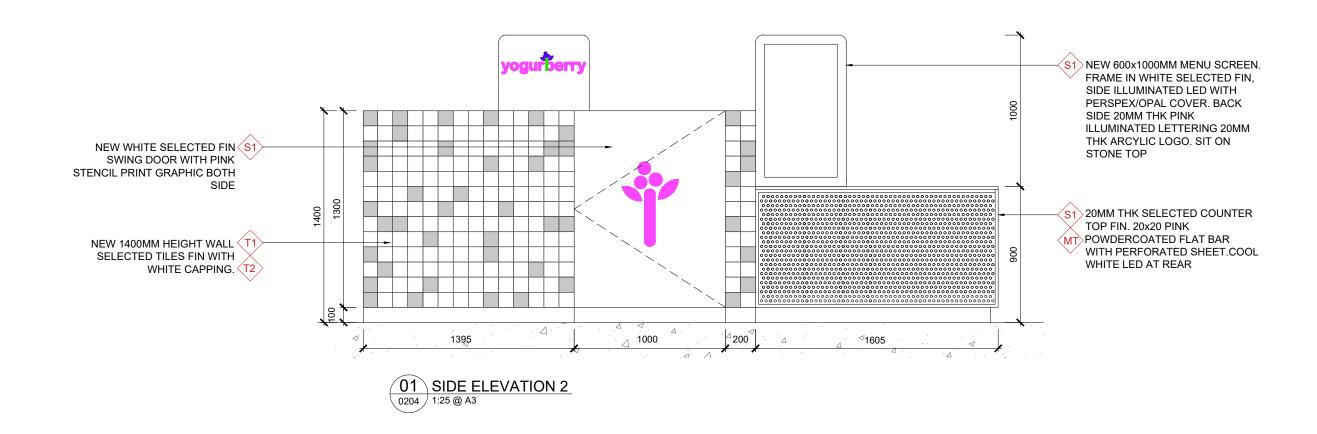
All drawings to be read in conjunction with all engineers documentation and specification.
Contractor to ensure all new building works, new fittings and fixtures are installed to the current BCA, Australian Standards and Work Cover Regulations.
The Contractor shall use figured dimensions in preference to scaled dimensions. All dimensions shall be verified on site by the Contractors prior to commencing any work or preparing shop drawings.

All materials are to be used in accordance with manufacturer's specifications and instructions, and to comply with relevant

Australian Standards.
Partition set-out to be approved by Project Manager on-site prior to construction.
COPYRIGHT These drawings and the designs are the property of Liteco project and must not be used, retained or copied
without written permission of Liteco project.

D	11.09.2020	JC	DESIGN APPROVAL	TITLE	DRAWING NO.	
С	02.09.2020	JC	DESIGN APPROVAL	SIDE ELEVATION		0202
В	24.08.2020	JC	DESIGN APPROVAL		SCALE	1:25 @ A3
Α	29.05.2020	JC	CONSTRUCTION	DRAWN BY JC	CHECKED	JC
ISSUE	DATE	INITIALS	REVISION DETAIL	CLIENT APPROVAL	ISSUE	D







YOGURTBERRY

WESTFIELD WARRINGAH MALL KIOSK 25K1

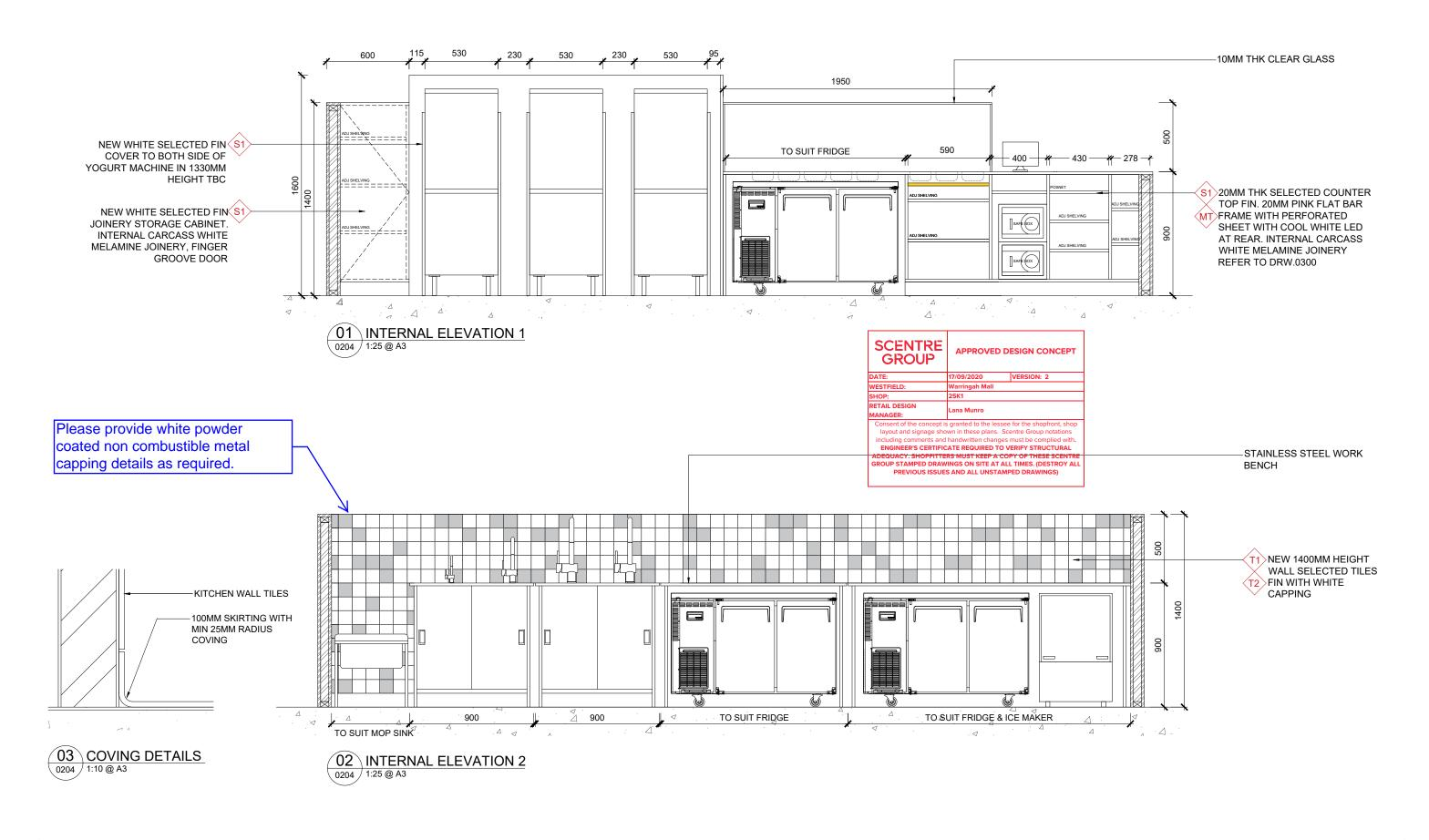
All drawings to be read in conjunction with all engineers documentation and specification.
Contractor to ensure all new building works, new fittings and fixtures are installed to the current BCA, Australian Standards and Work Cover Regulations.
The Contractor shall use figured dimensions in preference to scaled dimensions. All dimensions shall be verified on site by the Contractors prior to commencing any work or preparing shop drawings.
All materials are to be used in accordance with manufacturer's specifications and instructions, and to comply with relevant

Australian Standards.

Partition set-out to be approved by Project Manager on-site prior to construction.

COPYRIGHT These drawings and the designs are the property of Liteco project and must not be used, retained or copied without written permission of Liteco project.

	D	11.09.2020	JC	DESIGN APPROVAL	TITLE	DRAWING NO.	
	С	02.09.2020	JC	DESIGN APPROVAL	SIDE ELEVATION 2		0203
:	В	24.08.2020	JC	DESIGN APPROVAL		SCALE	1:25 @ A3
	А	29.05.2020	JC	DESIGN APPROVAL	DRAWN BY JC	CHECKED	JC
- - -	ISSUE	DATE	INITIALS	REVISION DETAIL	CLIENT APPROVAL	ISSUE	D



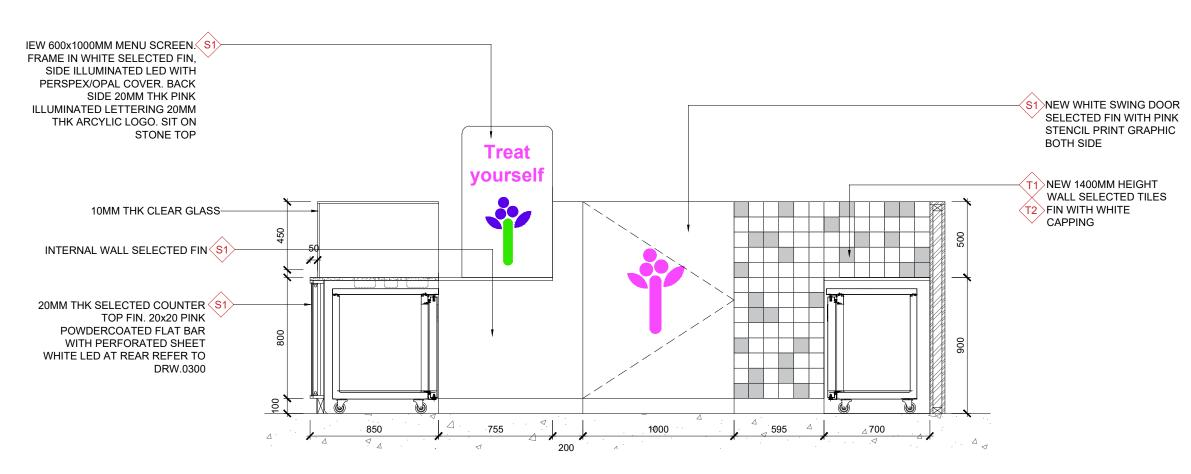
ALITEON.	CLIENT	NOTES	D	11.09.2020	JC	DESIGN APPROVAL	TITLE	DRAWING NO.	
Lileuu	LIILUU YOGURIBERRY	 All drawings to be read in conjunction with all engineers documentation and specification. Contractor to ensure all new building works, new fittings and fixtures are installed to the current BCA, Australian Standards and Work Cover Regulations. 	С	02.09.2020	JC	DESIGN APPROVAL	INTERNAL ELEVATION		0204
STUDIO	PROJECT	The Contractor shall use figured dimensions in preference to scaled dimensions. All dimensions shall be verified on site by the Contractors prior to commencing any work or preparing shop drawings. All materials are to be used in accordance with manufacturer's specifications and instructions, and to comply with relevant	В	24.08.2020	JC	DESIGN APPROVAL		SCALE	1:25 @ A3
suite 42, Level 7, 591 George St, Sydney P (+61 2) 8068 1755	2) 8068 1755 WESTFIELD WARRINGAH MALL KIOSK 25K1	Australian Standards.	А	29.05.2020	JC	DESIGN APPROVAL	DRAWN BY JC	CHECKED	JC
F (+61 2) 9264 8787 joel@liteco.com.au			ISSUE	DATE	INITIALS	REVISION DETAIL	CLIENT APPROVAL	ISSUE	D

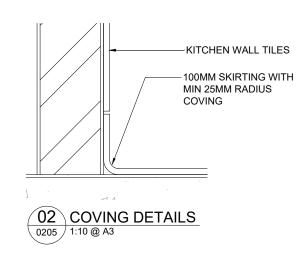
SCENTRE GROUP	APPROVED DESIGN CONCEP		
DATE:	17/09/2020	VERSION: 2	
WESTFIELD:	Warringah Mall		
SHOP:	25K1		
RETAIL DESIGN MANAGER:	Lana Munro		

MANAGER:

Consent of the concept is granted to the lessee for the shopfront, shop layout and signage shown in these plans. Scentre Group notations including comments and handwritten changes must be complied with.

ENGINEER'S CERTIFICATE REQUIRED TO VERIFY STRUCTURAL ADEQUACY. SHOPFITTERS MUST KEEP A COPY OF THESE SCENTRE GROUP STAMPED DRAWINGS ON SITE AT ALL TIMES. (DESTROY ALL PREVIOUS ISSUES AND ALL UNSTAMPED DRAWINGS)





01 INTERNAL SIDE ELEVATION 0205 / 1:25 @ A3

41	LITECO)
7	STUDIO	

suite 42, Level 7, 591 George St, Sydney P (+61 2) 8068 1755 F (+61 2) 9264 8787 joel@liteco.com.au

YOGURTBERRY

CLIENT

PROJECT

WESTFIELD WARRINGAH MALL KIOSK 25K1

All drawings to be read in conjunction with all engineers documentation and specification.
Contractor to ensure all new building works, new fittings and fixtures are installed to the current BCA, Australian Standards and Work Cover Regulations.
The Contractor shall use figured dimensions in preference to scaled dimensions. All dimensions shall be verified on site by the Contractors prior to commencing any work or preparing shop drawings.
All materials are to be used in accordance with manufacturer's specifications and instructions, and to comply with relevant

Australian Standards.

Australian Standards.

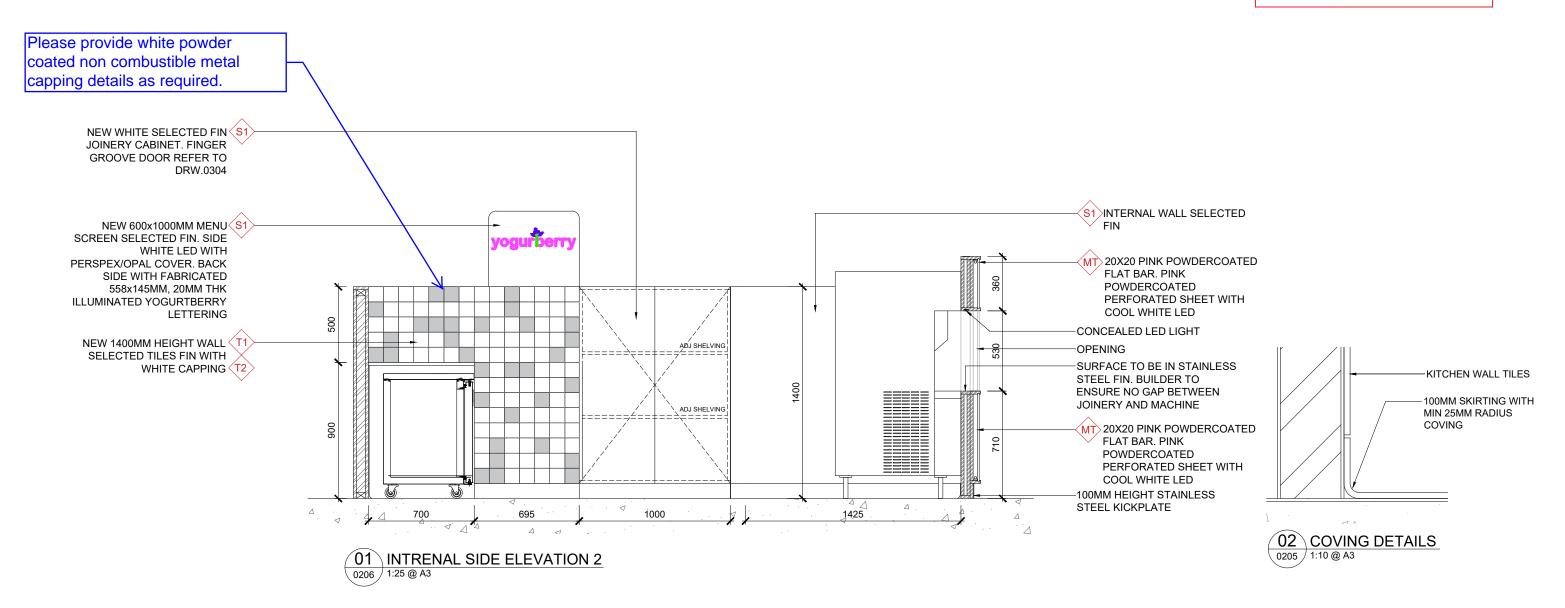
Partition set-out to be approved by Project Manager on-site prior to construction.

COPYRIGHT These drawings and the designs are the property of Liteco project and must not be used, retained or copied without written permission of Liteco project.

D	11.09.2020	JC	DESIGN APPROVAL	TITLE	DRAWING NO.	
С	02.09.2020	JC	DESIGN APPROVAL	INTERNAL ELEVATION 2		0205
В	24.08.2020	JC	DESIGN APPROVAL		SCALE	1:25 @ A3
Α	29.05.2020	JC	DESIGN APPROVAL	DRAWN BY JC	CHECKED	JC
ISSUE	DATE	INITIALS	REVISION DETAIL	CLIENT APPROVAL	ISSUE	D



ENGINEER'S CERTIFICATE REQUIRED TO VERIFY STRUCTURAL ADEQUACY. SHOPFITTERS MUST KEEP A COPY OF THESE SCENTRE GROUP STAMPED DRAWINGS ON SITE AT ALL TIMES. (DESTROY ALL PREVIOUS ISSUES AND ALL UNSTAMPED DRAWINGS)





CLIENT	
YOGURTBERRY	
PROJECT	-

WESTFIELD WARRINGAH MALL KIOSK 25K1

•	All drawings to be read in o
•	Contractor to ensure all ne
	Standards and Work Cover

NOTES

- All drawings to be read in conjunction with all engineers documentation and specification.
 Contractor to ensure all new building works, new fittings and fixtures are installed to the current BCA, Australian Standards and Work Cover Regulations.
 The Contractor shall use figured dimensions in preference to scaled dimensions. All dimensions shall be verified on site by the Contractors prior to commencing any work or preparing shop drawings.

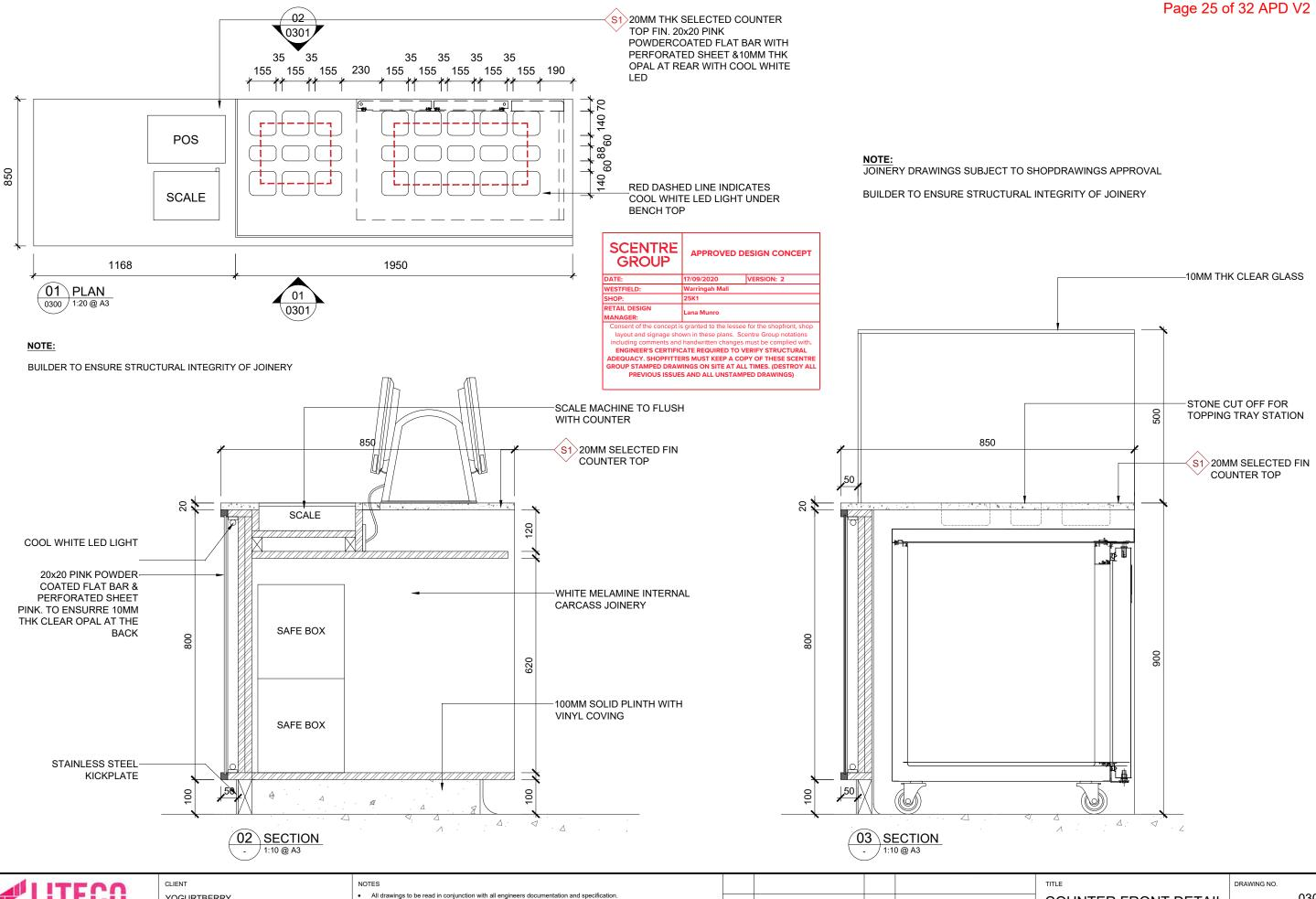
 All materials are to be used in accordance with manufacturer's specifications and instructions, and to comply with relevant
- Australian Standards.

 Australian Standards.

 Partition set-out to be approved by Project Manager on-site prior to construction.

 COPYRIGHT These drawings and the designs are the property of Liteco project and must not be used, retained or copie without written permission of Liteco project.

					TITLE	DRAWING NO.	
	С	11.09.2020	JC	DESIGN APPROVAL	INTERNAL ELEVATION 3		0206
e ant	В	24.08.2020	JC	DESIGN APPROVAL		SCALE	1:25 @ A3
	А	29.05.2020	JC	DESIGN APPROVAL	DRAWN BY JC	CHECKED	JC
ied	ISSUE	DATE	INITIALS	REVISION DETAIL	CLIENT APPROVAL	ISSUE	С

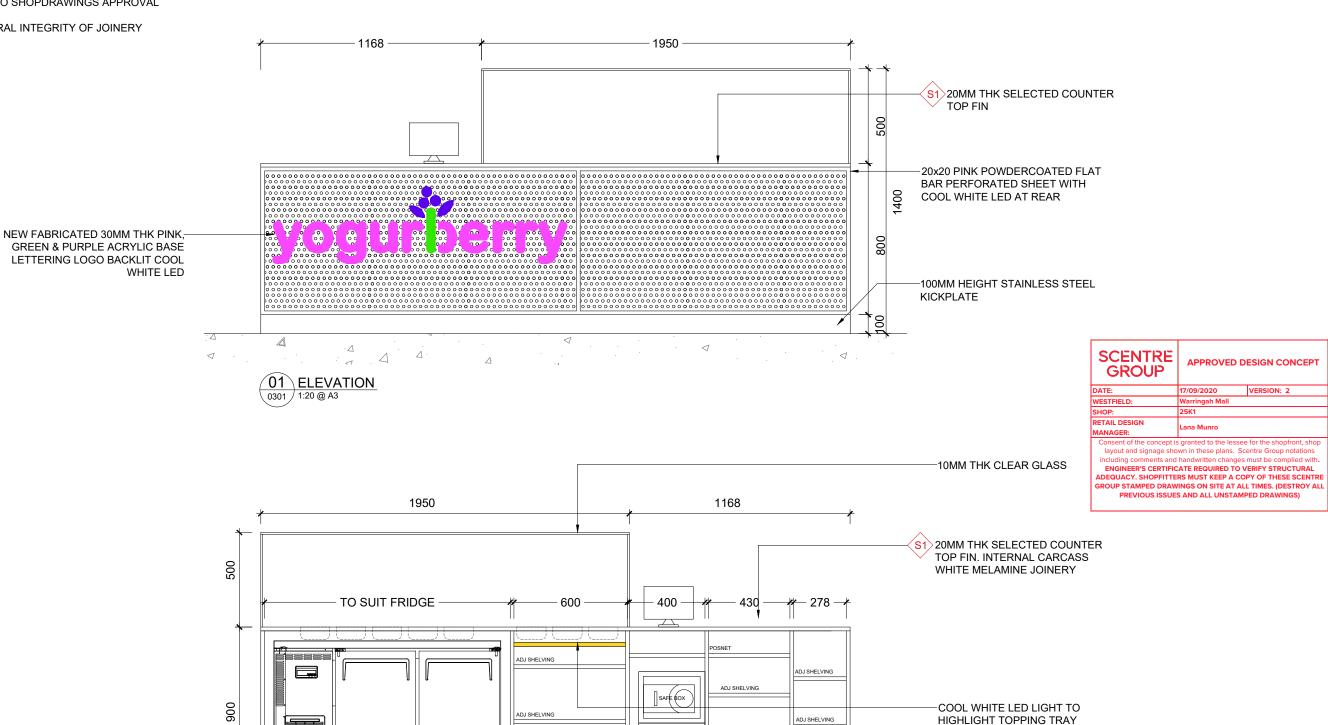


ALITEON	CLIENT	NOTES					TITLE		DRAWING NO.	
Lileuu	YOGURTBERRY	All drawings to be read in conjunction with all engineers documentation and specification. Contractor to ensure all new building works, new fittings and fixtures are installed to the current BCA, Australian Standards and Work Cover Regulations.	С	02.09.2020	JC	DESIGN APPROVAL	COUNT	ER FRONT DETAIL		0300
STUDIO	PROJECT	The Contractor shall use figured dimensions in preference to scaled dimensions. All dimensions shall be verified on site by the Contractors prior to commencing any work or preparing shop drawings. All materials are to be used in accordance with manufacturer's specifications and instructions, and to comply with relevant	В	24.08.2020	JC	DESIGN APPROVAL			SCALE	1:20 @ A3
suite 42, Level 7, 591 George St, Sydney P (+61 2) 8068 1755	WESTFIELD WARRINGAH MALL KIOSK 25K1	Australian Standards. Partition set-out to be approved by Project Manager on-site prior to construction. COPYRIGHT These drawings and the designs are the property of Liteco project and must not be used, retained or copied.	А	29.05.2020	JC	DESIGN APPROVAL	DRAWN BY	JC	CHECKED	JC
F (+61 2) 9264 8787 joel@liteco.com.au		without written permission of Liteco project.	ISSUE	DATE	INITIALS	REVISION DETAIL	CLIENT APPROVA	L	ISSUE	С

APPROVED DESIGN CONCEPT

JOINERY DRAWINGS SUBJECT TO SHOPDRAWINGS APPROVAL

BUILDER TO ENSURE STRUCTURAL INTEGRITY OF JOINERY



SAFEGOX



suite 42, Level 7, 591 George St, Sydney	
P (+61 2) 8068 1755	
(+61 2) 9264 8787	
- 1004	

YOGURTBERRY

WESTFIELD WARRINGAH MALL KIOSK 25K1

- All drawings to be read in conjunction with all engineers documentation and specification.
 Contractor to ensure all new building works, new fittings and fixtures are installed to the current BCA, Australian Standards and Work Cover Regulations.
 The Contractor shall use figured dimensions in preference to scaled dimensions. All dimensions shall be verified on site
- by the Contractors prior to commencing any work or preparing shop drawings.

 All materials are to be used in accordance with manufacturer's specifications and instructions, and to comply with relevant
- Australian Standards.

 Partition set-out to be approved by Project Manager on-site prior to construction.

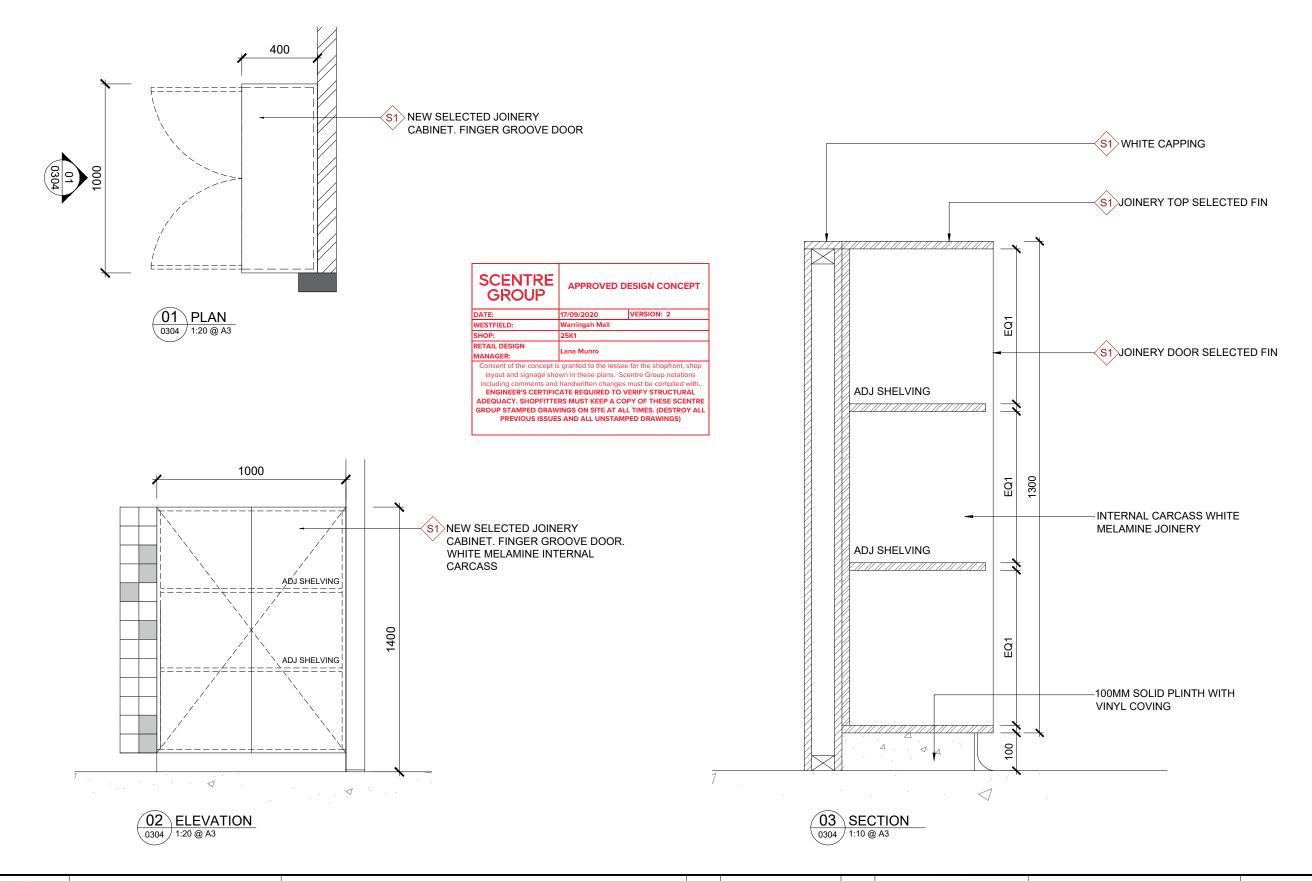
 COPYRIGHT These drawings and the designs are the property of Liteco project and must not be used, retained or copied

without written permission of Liteco project.

02 REAR ELEVATION

	D	11.09.2020	JC	DESIGN APPROVAL	TITLE	DRAWING NO.	
	С	02.09.2020	JC	DESIGN APPROVAL	COUNTER ELEVATION		0301
nt	В	24.08.2020	JC	DESIGN APPROVAL		SCALE	1:20 @ A3
ad.	А	29.05.2020	JC	DESIGN APPROVAL	DRAWN BY JC	CHECKED	JC
su .	ISSUE	DATE	INITIALS	REVISION DETAIL	CLIENT APPROVAL	ISSUE	D

BUILDER TO ENSURE STRUCTURAL INTEGRITY OF JOINERY



41	LITE	CO
-	STUDIO	

suite 42, Level 7, 591 George St, Sydney P (+61 2) 8068 1755 F (+61 2) 9264 8787 joel@liteco.com.au

CLIENT YOGURTBERRY

PROJECT

WESTFIELD WARRINGAH MALL KIOSK 25K1

NO.	TES							
•	All drawings to I	be read in o	conjunction	with all e	ngineers	documentation	and specifi	cation.

All drawings to be read in conjunction with all engineers documentation and specification.

Contractor to ensure all new building works, new fittings and fixtures are installed to the current BCA, Australian

Standards and Work Cover Regulations.

The Contractor shall use figured dimensions in preference to scaled dimensions All dimensions shall be verified on site
by the Contractors prior to commencing any work or preparing shop drawings.

All materials are to be used in accordance with manufacturer's specifications and instructions, and to comply with relevan

Australian Standards.

Partition set-out to be approved by Project Manager on-site prior to construction.

COPYRIGHT These drawings and the designs are the property of Liteco project and must not be used, retained or copied without written permission of Liteco project.

					TITLE	DRAWING NO.	
	С	02.09.2020	JC	DESIGN APPROVAL	WALL CABINET JOINERY		0304
te vant	В	24.08.2020	JC	DESIGN APPROVAL		SCALE	1:20 @ A3
nied	А	29.05.2020	JC	DESIGN APPROVAL	DRAWN BY JC	CHECKED	JC
pied	ISSUE	DATE	INITIALS	REVISION DETAIL	CLIENT APPROVAL	ISSUE	С



LOCATION:


FRONT COUNTER FASCIA.

TO BE CONFIRMED ON SITE BY SIGNAGE CONTRACTOR TO ENSURE ALL CABLING ARE CONCEALED

BUILDER TO ENSURE CONCEALED FIXINGS, CABLES AND SCREW REQUIRED

SCENTRE APPROVED DESIGN CONCEPT GROUP RETAIL DESIGN ana Munro

ENGINEER'S CERTIFICATE REQUIRED TO VERIFY STRUCTURAL DEQUACY, SHOPFITTERS MUST KEEP A COPY OF THESE SCENTRE ROUP STAMPED DRAWINGS ON SITE AT ALL TIMES, (DESTROY AL PREVIOUS ISSUES AND ALL UNSTAMPED DRAWINGS)



LOCATION:

REAR WALL.

TO BE CONFIRMED ON SITE BY SIGNAGE CONTRACTOR TO ENSURE ALL CABLING ARE CONCEALED

BUILDER TO ENSURE CONCEALED FIXINGS, CABLES AND SCREW REQUIRED

4			1			CO
4	S	T	U	D	I	0

suite 42, Level 7, 591 George St, Sydney P (+61 2) 8068 1755

CLIENT

YOGURTBERRY

PROJECT

WESTFIELD WARRINGAH MALL KIOSK 25K1

All drawings to be read in conjunction with all engineers documentation and specification.

Contractor to ensure all new building works, new fittings and fixtures are installed to the current BCA, Australian Standards and Work Cover Regulations.

The Contractor shall use figured dimensions in preference to scaled dimensions. All dimensions shall be verified on site

by the Contractors prior to commencing any work or preparing shop drawings.

All materials are to be used in accordance with manufacturer's specifications and instructions, and to comply with relevant

Partition set-lout to be approved by Project Manager on-site prior to construction.

COPYRIGHT These drawings and the designs are the property of Liteco project and must not be used, retained or copied without written permission of Liteco project.

				YOGURTBERRY SIGN	DRAWING NO.	0400
В	24.08.2020	JC	DESIGN APPROVAL		SCALE	NA @ A3
Α	29.05.2020	JC	DESIGN APPROVAL	DRAWN BY JC	CHECKED	JC
ISSUE	DATE	INITIALS	REVISION DETAIL	CLIENT APPROVAL	ISSUE	В

NEW FABRICATED 30MM THK PINK, GREEN & PURPLE ACRYLIC BASE LETTERING LOGO BACKLIT COOL

NEW FABRICATED 30MM THK PINK, GREEN & PURPLE ACRYLIC BASE LETTERING LOGO BACKLIT COOL

WHITE LED

--NEW 30MM THK SELECTED GRAPHIC. WHITE LED SELF ILLUMINATED LOGO SIGN



SCENTRE APPROVED DESIGN CONCEPT GROUP layout and signage shown in these plans. Scentre Group nota

layout and signage shown in these plans. Scentre Group notations including comments and handwritten changes must be complied with. ENGINEER'S CERTIFICATE REQUIRED TO VERIFY STRUCTURAL ADEQUACY. SHOPFITTERS MUST KEEP A COPY OF THESE SCENTRE GROUP STAMPED DRAWINGS ON SITE AT ALL TIMES. (DESTROY ALL PREVIOUS ISSUES AND ALL UNSTAMPED DRAWINGS)

2571 -NEW PINK STENCIL PRINT GRAPHIC



LOCATION: REAR WALL.

LOCATION: SIDE WALL.

CLIENT

PROJECT

YOGURTBERRY

suite 42, Level 7, 591 George St, Sydney P (+61 2) 8068 1755 F (+61 2) 9264 8787 joel@liteco.com.au

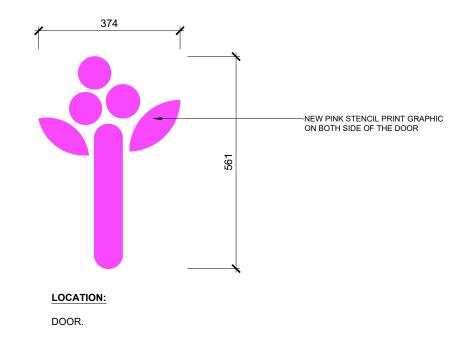
WESTFIELD WARRINGAH MALL KIOSK 25K1

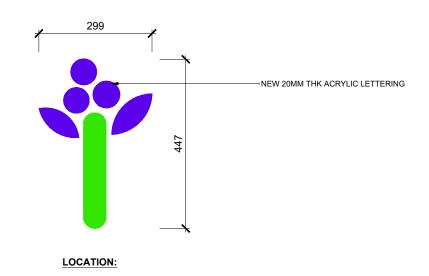
TO BE CONFIRMED ON SITE BY SIGNAGE CONTRACTOR TO

ENSURE ALL CABLING ARE CONCEALED

All drawings to be read in conjunction with all engineers documentation and specification.
Contractor to ensure all new building works, new fittings and fixtures are installed to the current BCA, Australian Standards and Work Cover Regulations.
The Contractor shall use figured dimensions in preference to scaled dimensions. All dimensions shall be verified on site by the Contractors prior to commencing any work or preparing shop drawings.
All materials are to be used in accordance with manufacturer's specifications and instructions, and to comply with relevant Australian Standards.
Partition set-out to be approved by Project Manager on-site prior to construction.
COPYRIGHT These drawings and the designs are the property of Liteco project and must not be used, retained or copied without written permission of Liteco project.

				GRAPHIC SIGN	DRAWING NO.	0401
					SCALE	NA @ A3
А	29.05.2020	JC	DESIGN APPROVAL	DRAWN BY JC	CHECKED	JC
ISSUE	DATE	INITIALS	REVISION DETAIL	CLIENT APPROVAL	ISSUE	Α

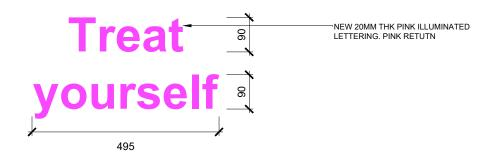


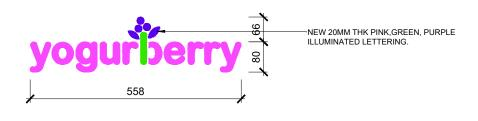


FRONT COUNTER MENU SCREEN (BACKSIDE)

SCENTRE GROUP	APPROVED D	ESIGN CONCEPT
DATE:	17/09/2020	VERSION: 2
WESTFIELD:	Warringah Mall	
SHOP:	25K1	
RETAIL DESIGN MANAGER:	Lana Munro	
Consent of the concept is layout and signage sho		

ENGINEER'S CERTIFICATE REQUIRED TO VERIFY STRUCTURAL ADEQUACY, SHOPFITTERS MUST KEEP A COPY OF THESE SCENTRE SROUP STAMPED DRAWINGS ON SITE AT ALL TIMES, (DESTROY ALL PREVIOUS ISSUES AND ALL UNSTAMPED DRAWINGS)





LOCATION:

FRONT COUNTER MENU SCREEN (BACKSIDE)

LOCATION:

RIGHT WALL MENU SCREEN (BACKSIDE)

41		ı	1			CO
	S		U	_	I	0

suite 42, Level 7, 591 George St, Sydney P (+61 2) 8068 1755 F (+61 2) 9264 8787 joel@liteco.com.au

CLIENT YOGURTBERRY

PROJECT

WESTFIELD WARRINGAH MALL KIOSK 25K1

All drawings to be read in conjunction with all engineers documentation and specification.
Contractor to ensure all new building works, new fittings and fixtures are installed to the current BCA, Australian Standards and Work Cover Regulations.
The Contractor shall use figured dimensions in preference to scaled dimensions. All dimensions shall be verified on site by the Contractors prior to commencing any work or preparing shop drawings.

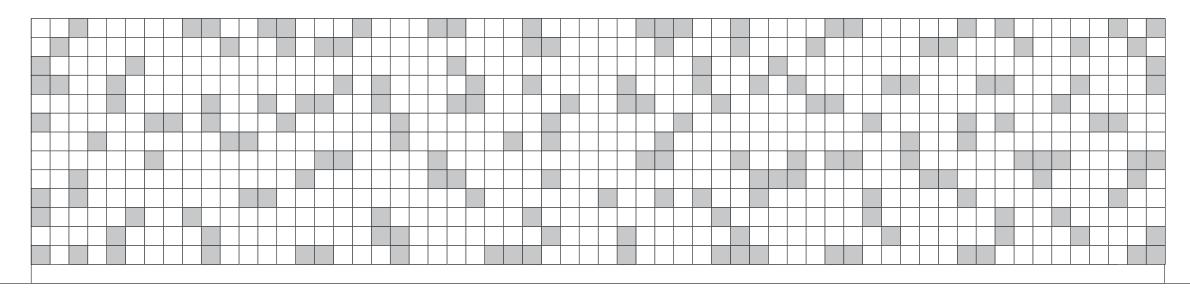
All materials are to be used in accordance with manufacturer's specifications and instructions, and to comply with relevant

All Intelleas are to be used in accordance with international content of the Australian Standards.

Partition set-out to be approved by Project Manager on-site prior to construction.

COPYRIGHT These drawings and the designs are the property of Liteco project and must not be used, retained or copied without written permission of Liteco project.

				TITLE	DRAWING NO.	
				GRAPHIC SIGN 2		0402
В	11.09.2020	JC	DESIGN APPROVAL		SCALE	NA @ A3
А	29.05.2020	JC	DESIGN APPROVAL	DRAWN BY JC	CHECKED	JC
ISSUE	DATE	INITIALS	REVISION DETAIL	CLIENT APPROVAL	ISSUE	В



LOCATION:

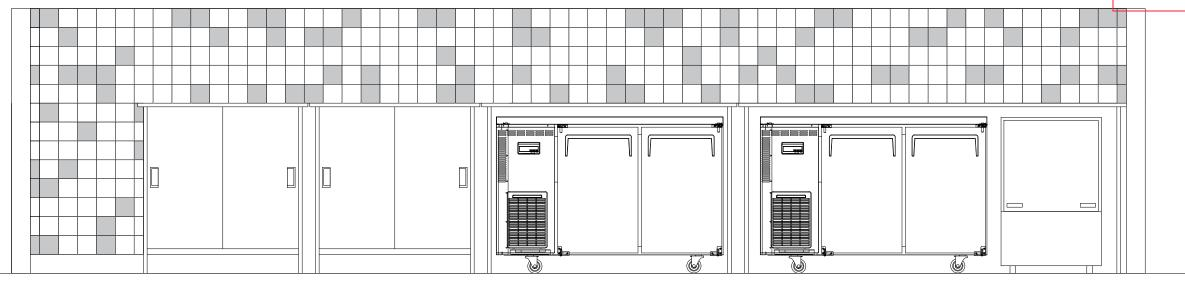
REAR EXTERNAL WALL

SCENTRE GROUP	APPROVED DESIGN CONCEPT			
DATE:	17/09/2020	VERSION: 2		
WESTFIELD:	Warringah Mall			
SHOP:	25K1			
RETAIL DESIGN MANAGER:	Lana Munro			

MANAGER:

Consent of the concept is granted to the lessee for the shopfront, shop layout and signage shown in these plans. Scentre Group notations including comments and handwritten changes must be compiled with.

ENGINEER'S CERTIFICATE REQUIRED TO VERIFY STRUCTURAL ADEQUACY, SHOPFITTERS MUST KEEP A COPY OF THESE SCENTRE GROUP STAMPED DRAWINGS ON SITE AT ALL TIMES. (DESTROY ALL PREVIOUS ISSUES AND ALL UNSTAMPED DRAWINGS)



LOCATION: REAR INTERNAL WALL



suite 42, Level 7, 591 George St, Sydney P (+61 2) 8068 1755 F (+61 2) 9264 8787 joel@liteco.com.au

CLIENT

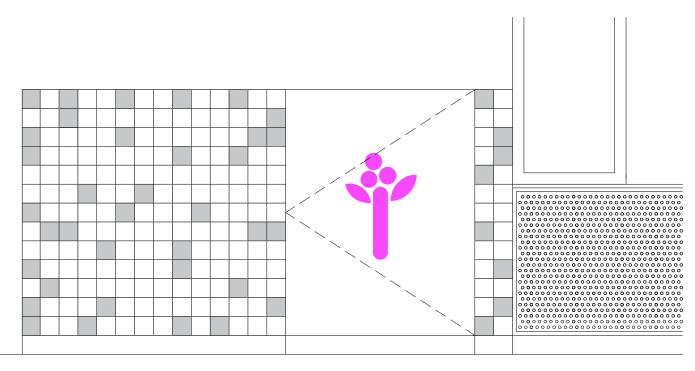
YOGURTBERRY

PROJECT

WESTFIELD WARRINGAH MALL KIOSK 25K1

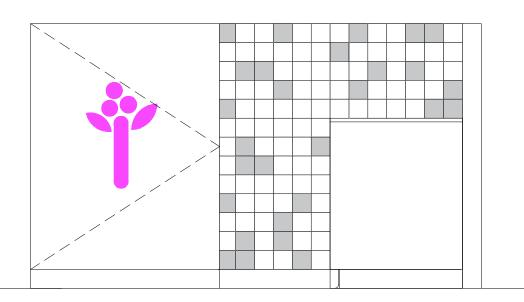
- All drawings to be read in conjunction with all engineers documentation and specification.
 Contractor to ensure all new building works, new fittings and fixtures are installed to the current BCA, Australian Standards and Work Cover Regulations.
 The Contractor shall use figured dimensions in preference to scaled dimensions. All dimensions shall be verified on site by the Contractors prior to commencing any work or preparing shop drawings.
 All materials are to be used in accordance with manufacturer's specifications and instructions, and to comply with relevant Australian Standards.
 Partition set-out to be approved by Project Manager on-site prior to construction.
 COPYRIGHT These drawings and the designs are the property of Liteco project and must not be used, retained or copied without written permission of Liteco project.

					TITLE	DRAWING NO.	
	С	11.09.2020	JC	DESIGN APPROVAL	TILES ARRANGEMENT		0403
e ant	В	27.08.2020	JC	DESIGN APPROVAL		SCALE	NA @ A3
ied	А	29.05.2020	JC	DESIGN APPROVAL	DRAWN BY JC	CHECKED	JC
iou	ISSUE	DATE	INITIALS	REVISION DETAIL	CLIENT APPROVAL	ISSUE	С

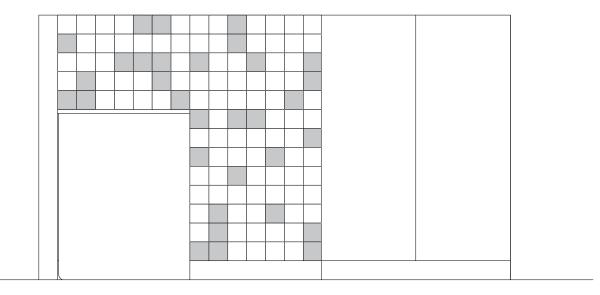


LOCATION:

LEFT EXTERNAL WALL



LOCATION: LEFT INTERNAL WALL



LOCATION: RIGHT INTERNAL WALL

SCENTRE GROUP	APPROVED DESIGN CONCEPT				
DATE:	17/09/2020	VERSION: 2			
WESTFIELD:	Warringah Mall				
SHOP:	25K1				
RETAIL DESIGN MANAGER:	Lana Munro				
Consent of the concept is layout and signage sho including comments and ENGINEER'S CERTIFIC ADEQUACY. SHOPFITTE GROUP STAMPED DRAW PREVIOUS ISSUE:	wn in these plans. So handwritten changes ATE REQUIRED TO V RS MUST KEEP A COI	entre Group notations must be complied with. ERIFY STRUCTURAL PY OF THESE SCENTRE L TIMES. (DESTROY ALL			

11	LIT	ECO
-	STUE	

suite 42, Level 7, 591 George St, Sydney P (+61 2) 8068 1755 F (+61 2) 9264 8787 joel@liteco.com.au

CLIENT YOGURTBERRY

PROJECT

WESTFIELD WARRINGAH MALL KIOSK 25K1

ES			

- All drawings to be read in conjunction with all engineers documentation and specification.
 Contractor to ensure all new building works, new fittings and fixtures are installed to the current BCA, Australian Standards and Work Cover Regulations.
 The Contractor shall use figured dimensions in preference to scaled dimensions. All dimensions shall be verified on site by the Contractors prior to commencing any work or preparing shop drawings.
 All materials are to be used in accordance with manufacturer's specifications and instructions, and to comply with relevant Australian Standards.
 Partition set-out to be approved by Project Manager on-site prior to construction.
 COPYRIGHT These drawings and the designs are the property of Liteco project and must not be used, retained or copied without written permission of Liteco project.

				TILES ARRANGEMENT 2	DRAWING NO.	0404
В	11.09.2020	JC	DESIGN APPROVAL		SCALE	NA @ A3
Α	29.05.2020	JC	DESIGN APPROVAL	DRAWN BY JC	CHECKED	JC
ISSUE	DATE	INITIALS	REVISION DETAIL	CLIENT APPROVAL	ISSUE	В